A SNAPSHOT OF THE AGE, GROWTH, AND REPRODUCTIVE STATUS OF GRAY TRIGGERFISH (BALISTES CAPRISCUS, GMELIN 1789) ON THREE ARTIFICIAL REEFS IN THE NORTHWEST GULF OF MEXICO

ADAM M. LEE

SEDAR82-RD29

June 16, 2021



This information is distributed solely for the purpose of pre-dissemination peer review. It does not represent and should not be construed to represent any agency determination or policy.

A SNAPSHOT OF THE AGE, GROWTH, AND REPRODUCTIVE STATUS OF GRAY TRIGGERFISH (*BALISTES CAPRISCUS*, GMELIN 1789)

ON THREE ARTIFICIAL REEFS IN THE NORTHWEST GULF OF MEXICO

A Thesis

by

ADAM M. LEE

Submitted to the Graduate College of The University of Texas Rio Grande Valley In partial fulfillment of the requirements for the degree of

MASTER OF SCIENCE

May 2019

Major Subject: Ocean, Coastal, and Earth Science

ProQuest Number: 13881208

All rights reserved

INFORMATION TO ALL USERS

The quality of this reproduction is dependent upon the quality of the copy submitted.

In the unlikely event that the author did not send a complete manuscript and there are missing pages, these will be noted. Also, if material had to be removed, a note will indicate the deletion.



ProQuest 13881208

Published by ProQuest LLC (2019). Copyright of the Dissertation is held by the Author.

All rights reserved.

This work is protected against unauthorized copying under Title 17, United States Code Microform Edition © ProQuest LLC.

ProQuest LLC. 789 East Eisenhower Parkway P.O. Box 1346 Ann Arbor, MI 48106 – 1346

A SNAPSHOT OF THE AGE, GROWTH, AND REPRODUCTIVE STATUS OF GRAY TRIGGERFISH (*BALISTES CAPRISCUS*, GMELIN 1789)

ON THREE ARTIFICIAL REEFS IN THE

NORTHWEST GULF OF MEXICO

A Thesis by ADAM M. LEE

COMMITTEE MEMBERS

Dr. Carlos E. Cintra-Buenrostro Chair of Committee

> Dr. Richard Kline Committee Member

Dr. Daniel Provenzano Committee Member

May 2019

Copyright 2019 Adam M. Lee All Rights Reserved

ABSTRACT

Lee, Adam M., <u>A Snapshot of the Age, Growth, and Reproductive Status of Gray Triggerfish</u>

(Balistes capriscus <u>Gmelin, 1789</u>) on <u>Three Artificial Reefs in the Northwest Gulf of Mexico</u>.

Master of Science (MS), May, 2019, 57 pp, 8 tables, 12 figures, 76 references.

Age, growth, and reproductive status of gray triggerfish (*Balistes capriscus*) were identified from 2015-2016 on artificial reefs in the northwest Gulf of Mexico. Individuals ranged from 232-432 mm fork length with a mean of 319 mm. Individuals from age 0.2 to 5.2 yrs were observed with a weight to length relationship of Wg = $1.1 \text{ x} - 10^4 \text{ x} \text{ FL}^{2.7}$ ($r^2 = 0.94$, n = 112), where FL = fork length (mm) and Wg = weight (g). A von Bertalanffy growth equation of L_t = $326(1 - e^{-0.9(t+1.71)})$ was calculated irrespective of sex. Gonadosomatic index and histological characterization of reproductive tissue identified June-August as the peak spawning season. A female length to batch fecundity (BF) relationship of Log BF = $2.79 \text{ x} \text{ Log (FL}^{0.81})$ ($r^2 = 0.28$) was identified. Continued management of gray triggerfish on artificial reefs is necessary to increase the stock and eventually lead to robust and sustainable fisheries.

DEDICATION

This enormous body of work is dedicated to the people who have guided, supported, and loved me through this project of passion. This achievement is a collage of those people reflected through a lens of my actions. This is for my father, Michael A. Lee, a man whose kindness, sacrifice, and stories of a universe beneath the sea flooded my imaginations since childhood. This is for my mother, Pamela P. Lee, her capacity for compassion and understanding are an unwavering force in times of turmoil and loss, joy, and elation. A friend, mentor, and inspiration who is genuine, open, and loving. She has taught me more than anyone about being my best self. This is for my partner, Elyssa M. L. Davis who has been ever an advocate and support for my progression, betterment, and passions, without who I could not have completed this amazing achievement. Through surprises, adventures, misadventures, strife and elation she has been the most important provider of perspective and understanding. This work is as much hers as it is my own. For these individuals, I am forever grateful.

ACKNOWLEDGMENTS

I must acknowledge the contribution of Dr. Carlos Cintra-Buenrostro, my thesis committee chair and mentor during this endeavor. Without his innumerable invaluable advice, guidance, and advocacy this project would have been impossible. His dedication, support, and insights provided the environment for this achievement. He is an esteemed and respected mentor who has my unyielding gratitude. In addition, the funding, support, advice, and comments of Dale Shively and Dr. Brooke Shipley of Texas Parks and Wildlife Artificial Reef Program must be recognized as essential and appreciated. My thanks go out to my committee members Dr. Richard Kline and Daniel Provenzano, whose expertise, pragmatism, and acumen have ensured my work is of the highest quality.

Without the assistance and input of many of the graduate school students, especially in the Ocean, Coastal, and Marine Sciences and Biology programs this project would not have been completed with efficiency or quality. My thanks go out to them, especially those whose time, effort, and ideas were instrumental in for collecting and processing individuals for this project.

TABLE OF CONTENTS

I	Page
ABSTRACT	iii
DEDICATION	iv
ACKNOWLEDGMENTS	v
TABLE OF CONTENTS.	vi
LIST OF TABLES.	viii
LIST OF FIGURES.	X
CHAPTER I. INTRODUCTION	1
Background and Significance	1
Study Objectives	5
CHAPTER II. METHODS	8
Field Data Collection.	8
Laboratory Data Collection	9
Data Analyses	13
CHAPTER III. RESULTS	15
Morphometrics	15
Age	16
Growth	16

Reproductive Characteristics.	17
CHAPTER IV. DISCUSSION & IMPLICATIONS	19
Morphometrics	19
Age	21
Growth	21
Reproductive Status.	23
Populations Structure and Implications.	25
REFERENCE	30
APPENDIX A	36
Tables	37
Figures	45
RIOGRAPHICAL SKETCH	57

LIST OF TABLES

Page
Table 1: Histological characterization of A) ovaries and B) testes of gray triggerfish. Modified from Kacem et al. (2015a). A) Cell types females: Cortical alveolar = CA; Primary vitellogenic oocytes = Vtg1; Secondary vitellogenic oocytes = Vtg2; Tertiary vitellogenic oocytes = Vtg3; Postovulatory follicles = POFs; B) males: Germinal epithelium = GE; Primary spermatocyte = Sc1; Secondary spermatocyte = Sc2; Primary spermatogonia = Sg1; Secondary spermatogonia = Sg2; Spermatid = St; Spermatozoa = Sz
Table 2: Fork length (mm) of gray triggerfish collected from three artificial reefs in the northwest Gulf of Mexico. All lengths reported in mm; n = 112; PI = PS-1169L (Port Isabel Reef), PM = PS-1047 (Port Mansfield Reef), LB = PS-1070 (Liberty Ship Reef), Max = maximum, Min = minimum, STD = standard deviation.
Table 3: Weight (g) of gray triggerfish collected from three artificial reefs in the northwest Gulf of Mexico. Abbreviations and sample size as in Table 239
Table 4: Age (years) of gray triggerfish collected from three artificial reefs in the northwest Gulf of Mexico. Abbreviations and sample size as in Table 240
Table 5: A) Power fit and B) linear fit of weight (g) as a function of fork length (mm) for gray triggerfish collected from three artificial reefs in the northwest Gulf of Mexico
Table 6: Three parameter length-at-age von Bertalanffy growth curves generated for gray triggerfish calculated from this and previous studies. Where L_{∞} = mean asymptotic length where growth = 0, k = growth rate, t_0 = age where length = 0, region = geographic region of specimen collection, combined = both male and female individuals included
Table 7: A) Observed batch fecundity of gray triggerfish, n = 12. B) Calculated batch fecundity as a function of fork length (mm) or total weight (g) for gray triggerfish collected from three artificial reefs in the northwest Gulf of Mexico. Max = maximum, Min = minimum, STD = standard deviation, n = 56

Table 8: Batch fecundity as a function of morphometrics of gray triggerfish from three	
studies conducted in the Gulf of Mexico and abroad. Batch fecundity = BF,	
fork length = FL (mm), weight = Wg (g)4	4

LIST OF FIGURES

Pag	je
Figure 1: A) Artificial structures distribution in the Gulf of Mexico. B) Hard bottom habitat availability in the Gulf of Mexico. Images adapted from Mueller (2012)4	5
Figure 2: Weight (g) as a function of fork length (mm) for gray triggerfish collected from three artificial reefs in the northwest Gulf of Mexico. A) Linear fit males, B) linear fit females, C) power fit males, D) power fit females. Sample size = n, n males = 56, n females = 56	6
Figure 3: Weight (g) as a function of fork length (mm) for gray triggerfish collected from three artificial reefs in the northwest Gulf of Mexico. A) Linear fit. B) Power fit. n = 112	7
Figure 4: Observed folk length-at-age and the associated three parameter von Bertalanffy length-at-age growth curves for gray triggerfish collected from three artificial reefs in the northwest Gulf of Mexico. For equations from growth curves, see Table 6 n = 112	8
Figure 5: Length-at-age von Bertalanffy growth curves for gray triggerfish for ages 0-5 years.A) Studies from the Gulf of Mexico and this study. B) Studies from international populations and this study for equation details see Table 6	9
Figure 6: Ovarian stages of gray triggerfish collected from three artificial reefs in the northwest Gulf of Mexico. A) Immature or resting, B) developing, C) spawning capable, D) active spawning, and E) regressing. For descriptions of tissues see Table 1	0
Figure 7: Testis stages of gray triggerfish collected from three artificial reefs in the northwest Gulf of Mexico. A) Immature or resting, B) developing, C) spawning capable, D) active spawning, and E) regressing. For descriptions of tissues see Table 1	1
Figure 8: Gonadosomatic index (GSI) of female gray triggerfish on artificial reefs in the northwest Gulf of Mexico by A) month captured throughout the sampled year and B) mean GSI by month. Dashed line represents GSI = 1, individuals expressing an index above 1 are considered spawn capable; n = 56	2

Figure 9: Proportional maturity for female gray triggerfish collected from three artificial reefs in the northwest Gulf of Mexico, A) at fork length (mm) where proportion mature = $1/1 + e^{(-2.999 + 0.013 * FL)}$; B) at weight (g) where proportional maturity = $1/1 + e^{(-0.955 + 0.003*Wg)}$, n = 56	53
Figure 10: Log-transformed batch fecundity as a function of log transformed A) Fork length (mm) and B) weight (g) for gray triggerfish collected from three artificial reefs in the northwest Gulf of Mexico, n = 12	54
Figure 11: Mean batch fecundity (1 x 10^6 oocytes) as a function of A) fork length (mm) linear fit and B) fork length (mm) power fit. C) weight (g) linear fit and D) weight (g) power fit for gray triggerfish collected from three artificial reefs in the northwest Gulf of Mexico, $n = 12$.	.55
Figure 12: Batch fecundity (1 x 10 ⁶ oocytes) from three studies of gray triggerfish in the Gulf of Mexico, A) as a function of fork length (mm), gray box represents observed size range from this study; B) as a function of weight (g), gray box represents observed weight range from this study. For batch fecundity equations see Table 8	56

CHAPTER I

INTRODUCTION

Background and Significance

Gray Triggerfish Biology and Ecology

The gray triggerfish (Balistes capriscus, Gmelin, 1789) is a ubiquitous member of the northwest Gulf of Mexico reef community. Gray triggerfish are found throughout the tropical and temperate zone of the coastal Atlantic Ocean, the Mediterranean, and the Gulf of Mexico with bathymetric distribution of 100 m (Antoni et al., 2011; Simmons & Szedlmayer, 2011). In the Gulf of Mexico, gray triggerfish are most commonly found at depths of 12-42 m along reef and hard bottom habitats (Lyczkowski-Shultz et al., 2003). Juvenile gray triggerfish are recruited to reef and hard substrate sites by age of < 1 year with an observed maximum age of 15 years (Southeast Data Assessment and Review [SEDAR], 2015). Most landed individuals are among ages 2-6 with individuals older than 10 years rare among surveys (SEDAR, 2015). Gray triggerfishes are infamously difficult to age, with small (< 2 mm) and inconspicuous otoliths characterized by irregular accretion patterns (Allman et al., 2015). First dorsal spines have been validated as a method to reliably age gray triggerfish (Allman et al., op. cit.). These reef members have a unique body plan which exhibits dorso-lateral flattening, a balistiform locomotion (Sfakiotakis et al., 1999) and tough leathery skins. The caudal fins of gray triggerfish exhibit long decorative extensions and therefore body length is preferentially measured from mouth to tail fork (fork length = FL). Inquisitive, curious, and notoriously aggressive (Lieske &

Myers, 1999), gray triggerfish exhibit site specificity (observed exclusively on a narrow range of habitats) and site fidelity (individuals do not migrate among and between habitat sites) (Lingo & Szedlmayer, 2006).

Spawning in the Gulf of Mexico has been observed from April to September with greatest intensity between May and August (Ingram, 2001). Gray triggerfish reach reproductive age at age 1 year for males and age 1.5 years for females (Simmons, 2001). Batch fecundity has been observed to be strongly correlated with FL. An intermediate fecundity reproductive pattern is identified in female gray triggerfish with an 86-day reproductive period during which spawning can occur every 8-11 days (Burton et al., 2014). Gray triggerfish exhibit an atypical spawning behavior, forming harem groups (consisting of up to 5 females) and provide parental care of eggs for 24-48 h after spawning (Lieske & Myers, 1999; Ingram, 2001; Simmons & Szedlmayer, 2011).

The observed sex ratio identified in the SEDAR report which represents a Gulf of Mexico wide population survey is skewed towards females during histological (1:1.06 [56%]) and macroscopic (1:1.16 [64%]) observations in the Gulf of Mexico. However, the current federal and state stock assessment maintains a sex ratio set at 1:1 for management purposes (Fitzhugh et al., 2015; Gulf State Marine Fishery Council, 2015).

Gray triggerfish populations have been shown to be genetically homogeneous within the Gulf of Mexico (Antoni et al., 2011), with biomass distribution biased toward the eastern Gulf of Mexico as there is an abundance of the gray triggerfish's preferred natural hard bottom habitat (Mueller, 2012; SEDAR, 2015).

History of Gray Triggerfish Management in Federal and State Waters

The Magnuson-Stevens Fishery Conservation and Management Act of 1976 attempted to restore United States (US) fisheries in marine ecosystems to healthy, sustainable levels through implementation of major fisheries management plans (National Oceanographic and Atmospheric Administration [NOAA], 2015). The Reef Fish Management plan of 1984 was the first attempted legislation to identify and mitigate factors which depleted stocks of reef associated fishes in US waters. Assessments of the gray triggerfish population within the Gulf of Mexico were performed in 2001, 2006, 2011, and 2015 by the Gulf of Mexico Fisheries Council to enact management policy intended to revitalize an overfished species which had seen steep declines in biomass from the 1950s onward (SEDAR, 2015). However, these measures did not facilitate recovery, and stocks continued to diminish (SEDAR, op. cit.).

As a cooperative measure during the same period, Gulf of Mexico states' regulatory agencies enacted standardized management policies in 1992, 1994, 1996, 2003, and 2005 which established bathymetric inshore boundaries and standardized minimum collection limits (size and number), and outlawed specific high yield gear types (SEDAR, 2015). These measures did not lead to a gray triggerfish stock rebound during this period and more strict regulations were enacted to overcome the losses (SEDAR, op. cit.). However, stocks continued to decline and, to further protect the population both state and federal gray triggerfish fisheries were closed in most Gulf of Mexico states and a moratorium was imposed in federal waters as of December 2017.

Local Gray Triggerfish Management

Texas Parks and Wildlife Department (TPWD) is responsible for gray triggerfish fishery management in state marine waters, defined as the area from shore to 16.7 km (9 NM) (TPWD,

2017). Texas currently adheres to federally mandated bag (20 individuals daily) and size limits (406 mm or 16 in FL) during the year-round recreational fishing season, a break from the permanently closed federal fishery and restricted fisheries of the other Gulf of Mexico states (Alabama Department of Conservation and Natural Resources, 2017; Florida Fish and Wildlife Conservation Commission, 2017; Louisiana Department of Wildlife and Fisheries, 2017; Mississippi Department of Marine Resources, 2017; TPWD, op. cit.).

Florida (except for a 10-day recreational season) and Alabama are in an indefinite fishing moratorium as of December 2017. Louisiana regulations mandate a lower bag limit and the fishery is closed during spawning season. Other than Texas, only Mississippi maintains a yearlong open season, with federal size limits and bag limits observed (Alabama Department of Conservation and Natural Resources, 2017; Florida Fish and Wildlife Conservation Commission, 2017; Louisiana Department of Wildlife and Fisheries, 2017; Mississippi Department of Marine Resources, 2017; TPWD, 2017).

Artificial Reefs in the Northwest Gulf of Mexico

Natural hard substrates in the Gulf of Mexico are rare (~ 8%): bottom substrate consists mostly of flat sand, mud, and gravel (Mueller, 2012). Only 1/100th of a percent of an available 349,100 km² of essential fish habitat in the Gulf of Mexico is artificial structures (Mueller, op. cit.) (Figure 1). Except for few poorly documented remnant natural reefs, few extensive natural hard bottoms are available within Texas state waters (TPWD, 1990). Artificial reefs are "islands of opportunity," providing substrate for habitat limited sessile invertebrates and algae (collectively known as biofouling), which in turn support motile invertebrate and fish species.

This trophic support helps develop dynamic environments that increase biomass at the fouling sites.

These localized biomasses enhance recreational fisheries, diving, and tourism (Brock, 1994). As a result, the Texas legislature enacted the Artificial Reef Act in 1989, which directed TPWD to "develop, maintain, monitor, enhance and promote artificial reef potential in state waters and federal waters adjacent to Texas" (TPWD, 1990). Artificial reef monitoring and evaluation program in south Texas began with the deployment of the Texas Clipper Artificial Reef in 2007 (Hicks & Cintra-Buenrostro, 2008). This site provided opportunities to address questions regarding the productivity, general ecology, and use of artificial reefs by ecologically and economically valuable reef species, fishermen, and recreational spectators. Artificial reef benefits were clearly demonstrated in studies of juvenile fish recruitment, fish communities, and fish habitat use on artificial structures in the northwest Gulf of Mexico during the past 5 years (Froehlich & Kline, 2015; Arney et al., 2017).

Study Objectives

While it is established that artificial reefs provide a haven for larval and pelagic organisms and increase the number of juvenile fishes, the age, growth, and reproductive status of gray triggerfish on these structures have not been thoroughly investigated. Artificial reef sites sampled in this study are the southernmost hard-bottom structures within US waters in northwestern Gulf of Mexico and can provide a basis for future study in this region (Bortone et al., 1994; Wilson et al.; 1995 Carr & Hixon, 1997; Bortone, 1998). Gray triggerfish age, growth, and reproductive patterns in the northwest Gulf of Mexico are important to investigate because of gray triggerfish' vulnerability to fishing pressures. Observed site fidelity and site specificity in

combination with a scarcity of natural and artificial habitat in the northwest Gulf of Mexico indicated that an absence of refuge from fishing deleteriously impact gray triggerfish populations compared to other, supportive habitats (Addis et al., 2007; MacKichan & Szedlmayer, 2007; Lombardi et al., 2015). Artificial structures that contribute to rebuilding of gray triggerfish stocks are particularly important to investigate because of prior failures in stock management.

Gray triggerfish on artificial reefs in the northwest Gulf of Mexico are hypothesized to exhibit: 1) a length and weight range and relationship similar to other populations of gray triggerfish elsewhere in the Gulf of Mexico; 2) size divergence between inshore and offshore sites; 3) age range and composition similar to other populations in the Gulf of Mexico; 4) size-atage comparable to other populations found in the Gulf of Mexico; 5) a 1:1 sex ratio; 6) a peak spawning season similar to other populations found on other artificial reefs in the Gulf of Mexico; 7) shared maturation characteristics with other populations found in the Gulf of Mexico; and 8) an increase in batch fecundity (and subsequent increase of annual fecundity) with age, weight, and FL.

The identification of a single genetic population (Antoni & Sallient, 2011) and its association with a specific habitat type across the Gulf of Mexico suggested that south Texas gray triggerfish would exhibit length, weight, age, growth pattern, and reproductive characteristics and traits similar to other reef fish populations in the Gulf of Mexico. For example, a recent study on red snapper (*Lutjanus campechanus*, Poey 1860) at artificial reefs sampled along the South Texas coast revealed a significant increase in length and weight of individuals on reef sites further from shore (Alexander, 2015). This kind of variation in a species that occupies a similar trophic dynamic, habitat, and global distribution suggests similar patterns might be found for gray triggerfish (Thera & Rumbold, 2014). Gray triggerfish form

reproductive harems of one male and up to five females, and while this behavior suggests a population dominated by females, assessments of sex ratio Gulf-wide identify sex ratios dominated by either males (Wilson et al., 1995; Hood & Johnson, 1997) or females (Moore, 2001; Fitzhugh et al., 2015). Additionally, it is well established that fishes generally increase their reproductive capability with an increase in size and age (Hixon et al., 2004), and other studies of gray triggerfish in the Gulf of Mexico have identified increases in size in association with reproductive output (Ingram, 2001; Fitzhugh et al., op. cit.). By identifying the fork length at which the majority of gray triggerfish are mature provides a passive monitoring method for local populations and allows for the identification of a relationship between maturation and age as a relationship between age and fork length is well established.

CHAPTER II

METHODS

Field Data Collection

Study Location

Three artificial reef sites, two in state waters (< 15 km from shore) PS-1169L (PI) and PS-1047 (PM) and one in federal waters (> 15 km from shore) PS-1070 (LB), were sampled seasonally (Winter, Spring, Summer, Fall) from January 1st, 2016 until January 1st, 2017. The southernmost artificial reef site (PI), 7.96 km from shore, is composed of two, three-pile jackets (reefed oil rigs), 53 reef balls, and three vessels ranging from 18-45 m in length at an average depth of 21.8 m. All reef substrate for PI was deployed in July of 2011. The northern most reef site (PM), 10.37 km from shore, consisting of over 4,800 concrete culverts distributed in dense and loose aggregates was deployed in 2011, in addition to a 30 m tugboat deployed in 2009 are located at an average depth of 19.7 m. LB was the only reef located in federal waters (20.19 km from shore) and consists of three ships and 15 assorted four-pile jackets at a depth of 30.9 m. Detailed descriptions and images of the sites can be found in Bollinger & Kline (2017).

The initial harvesting protocol consisted of a standardized vertical long fishing line adapted and modified from SEMAP (2012). However, collecting gray triggerfish with a hookand-line system designed to target reef fishes that swallow prey such as red snapper and red grouper (*Epinephelus morio*, Valenciennes, 1828) was not productive to land grey triggerfish because of their small mouth gape (Nelson & Bortone, 1996; Burns & Froeschke, 2012).

Consequently, in this study, the collection of individuals was restricted to spearfishing. While this method presented inherent biases, such as an inability to collect small individuals and fish conditioned for avoidance behavior (Dickens et al., 2011), it is not an uncommon collection method for this species (Ingram, 2001; Simmons, 2001; MacKichan & Szedlmayer, 2007) and has been considered less biased than other collection methods (Randall, 1967). All collected individuals were stored on ice and processed within 48 h of capture.

Laboratory Data Collection

Morphometrics

Morphometric measures from dissected specimens included: $FL \pm 0.1$ mm, weight ± 0.1 g, and gonad weight ± 0.01 g. Weight as a function of FL was generated using a generalized linear regression. Sex was determined macroscopically, and deviations from a 1:1 sex ratio determined with a Chi-Square test (Sokal & Rohlf, 2012).

Age

First dorsal spines provide a validated age structure as an alternative to otoliths, which are inconspicuous and difficult to extract in gray triggerfish (Allman et al., 2015). The first dorsal spines were extracted and immediately placed at -40°C to avoid vascularized tissue damage, as tissue damage can compromise the quality of the spines during later analysis. Dorsal spines were cleaned of extra tissue and dried for 24 h at 60°C. The spine was sectioned above the peduncle and mounted on glass slides with clear epoxy. Affixed spines were cross-sectioned at 0.5 mm thickness with an MTI Corp 150 low-speed diamond saw. A multiphase microscope was used to independently identify the number of annulations and assign a margin code based upon

methods described by Allman et al. (op. cit.). The accumulated variance (ACV) between readers was below 5% (ACV = 2.97) and no spines were omitted from the analysis. Age was determined within \pm 0.1 years of age employing the annulation-count method described above by Lombardi et al. (2015).

Growth

Age and the FL of individuals were employed to generate three-parameter von Bertalanffy length-at-age growth curves. The von Bertalanffy growth curve has a generalized format of:

$$L_t = L_{\infty} * 1 - e^{(-k(t-t_0))}$$

For this study L_t = fork length at age t, L_∞ = asymptotic length where growth rate = 0, k = growth rate, t = age (years ± 0.1), and t_0 = theoretical age at which FL = 0. To compare the populations' length-at-age von Bertalanffy equations used in other gray triggerfish studies, FL-at-age was calculated to the nearest FL (± 1 mm) at 1.0-year intervals (starting at zero) for the biological age range presented in this study's sampled population and the observed lifespan of the species. The calculated lengths were then compared among studies with a one-way ANOVA (Johnson & Saloman, 1984; Escorriola, 1991; Moore, 2001; Ingram, 2001; Bernardes, 2002; Burton et al., 2014; Kacem et al., 2015b). If significant differences were observed a Tukey HSD test was used post-hoc to identify homogeneous subsets.

Reproductive Characteristics

The gonadosomatic index (GSI) of individuals was calculated to determine peak spawning season, month of peak spawn, and batch fecundity with modified methods from Branco et al. (2013) where:

GSI = Gonad Weight/Weight * 100

A GSI of 1 or greater indicates that individuals are capable of spawning (Kjesbu, 2009). The GSI of female gray triggerfish were aggregated and averaged among months captured, with average GSI used to determine both peak spawning season and a month of peak spawn. With peak span season characterized as the months where average female GSI >1 and month(s) of peak spawn characterized as the month where the greatest GSI monthly average was observed.

A histological characterization of gonadal tissue was required to determine batch fecundity, age at maturity, and FL at maturity. Gonad tissue was dissected, trimmed of excess fat, and immediately immersed in Prefer™ (glyoxal fixative) for at least 14 but no more than 30 days. After fixation, a random lobe and quartile of the gonad was selected for histological sampling. Each gonad lobe (right and left) and each lobe region (top, middle, lower, bottom) was assigned a value. A random number table was generated within the range of assigned values and used to select a lobe and region at random. After random selection, a 4-6 mm thick section was excised and patted dry of excess fluids and a KD-TS3D tissue cassette processing system impregnated tissue with paraffin wax. Tissue samples were embedded in paraffin blocks and thin-sectioned (5-10 μm) using a Richter-Jung 2030 rotary microtome. Tissue sections were mounted on a glass slide and stained with Gill's 2 hematoxylin and EOSIN-Y using a Tissue-Tek II slide staining kit.

Reproductive status of gonadal tissue was determined, following methods adapted from Kacem et al. (2015a), by two independent readers with a multiphase microscope. No gonad was excluded from the analyses. Gametogenic and accessory tissue reproductive stage characterization was adapted and modified from Brown-Peterson et al. (2011) and Kacem et al. (op. cit.) (Table 1). Maturity (mature or immature) was assigned to males or females who exhibited: spawning capable, actively spawning, and regressing, reproductive characterization.

Batch fecundity (1 x 10^6 oocytes) was calculated by selecting females histologically identified as either spawning capable or actively spawning, with a GSI above 1. These individuals (n = 12) had ovarian tissue processed and mature oocytes counted as done by Hunter & Macewicz (1985).

To compare the populations' batch fecundity among studies of gray triggerfish from the Gulf of Mexico, batch fecundity as a function of FL was calculated at FL (± 1 mm) at 25 mm intervals (starting at zero) for the FL ranges presented in this study's females and those ranges observed for the surveyed Gulf of Mexico population when appropriate. The comparison of batch fecundity between studies (Ingram, 2001 only) was also repeated with batch fecundity as a function of weight. Batch fecundity was compared among studies using a one-way ANOVA (Ingram, 2001; Lang & Fitzhugh, 2015). If significant differences were observed a Tukey HSD test was used post-hoc to identify homogeneous subsets.

Fork length at maturity and age at maturity were calculated for females only using methods adapted from Kacem et al. (2015a) and compared among studies from the natural range of gray triggerfish.

Data Analyses

Statistical analyses were performed in SPSS V23 (IBM, 2013), with α = 0.05 unless otherwise stated. Age and morphometric (FL and weight) parameters were subject to tests of normality by the Kolmogorov-Smirnov test and visual Q-Q plots. Homoscedasticity was verified for age and morphometric parameters with Levene's test (Sokal & Rohlf, 2012). Oocyte count (the baseline value for batch fecundity calculations) was determined normal and homoscedastic by the Shapiro-Wilks and Levene's tests, respectively (Sokal & Rohlf, op. cit.).

A generalized linear model was used to generate weight as a function of FL to determine if FL was a significant predictor of weight. A generalized linear model was also used to generate batch fecundity as a function of FL or weight to determine if morphometric characters were significant predictors of batch fecundity. Additionally, the same model was used to determine if FL and or weight was a significant predictor of age.

A nested analysis of variance (NANOVA) was used to compare morphometric and reproductive dependent variables among location (inshore vs. offshore), with season of collection (Winter, Spring, Summer, and Fall), and sex (male or female) subsequently nested (Sokal & Rohlf, 2012). This approach was necessary because the further from shore individuals were expected to be larger and older.

The von Bertalanffy age and growth curves were calculated utilizing non-linear regression functions with methods adapted from Ahmad et al. (2015). All assumptions for the non-linear regression analysis were passed prior to testing. Calculated FL-at-age was compared with observed FL using a one-way ANOVA in order to identify the accuracy of the growth curve fit. Additionally, a one-way ANOVA was used to compare FL-at-age and batch fecundity of populations sampled among studies.

Fork length at maturity and weight at maturity were calculated using a binary logistic regression analysis adapted from Kacem et al. (2015b). Maturity, FL, and weight did not violate assumptions testing prior to binary logistic regression.

Sexual dimorphism has been reported in gray triggerfish throughout their natural range (Ingram, 2001; Bernardes, 2002; Burton et al., 2014; Allman et al., 2017). Subsequently, estimates of life or reproductive history are represented as: females only, males only, or a combination of both sexes (total/all) when appropriate.

CHAPTER III

RESULTS

Morphometrics

In total 112 gray triggerfish were collected from three artificial reef sites in the northwest Gulf of Mexico. The FL of gray triggerfish ranged between 232-432 mm, with a mean FL of 315 \pm 39 mm, males exhibited a smaller FL range (244-405 mm) than females (232-432 mm). Male and female gray triggerfish's mean FL was 329 \pm 34 mm and 302 \pm 39 mm, respectively. Observed mean \pm STD FL and FL ranges (total, male and female) for sampled sites are detailed in Table 2. The weight for gray triggerfish ranged between 0.302 g - 1.1564 kg with a mean weight of 771.7 \pm 266 g. Mean \pm STD weight (male: 866.2 \pm 254 g; female: 689.8 \pm 250.2 g) and range of weights (males: 349-1501.8 g; female: 302.9 g - 1.5648 kg) were observed with sampled site-specific values presented in Table 3.

Significant differences in FL were observed between males and females (F $_{(6,111)}$ = 2.864, p = 0.013), with no significant differences observed owing to location, site, or season sampled. Significant differences were also observed in weight between males and females (F $_{(6,111)}$ = 3.435, p = 0.004) with no significant differences observed owing to other factors (location, site and season). A similar pattern was identified in gonad weight with significant differences only present between sexes (F $_{(6,111)}$ = 6.66, p = 0.001) with no differences in gonad weight associated with geography or season. Observed differences in gonad weight were expected as ovaries were (with rare exception) always heavier than testes in the gray triggerfish sampled. Site specific

gonad weights are also presented in Table 3. While no significant differences were attributed to factors other than sex; smaller fish were observed at PI, intermediate sized at PM, and the largest from LB.

Age

The observed mean \pm STD (2.5 \pm 1) and range (0.7-5.2) of age in the collected gray triggerfish was generally (\pm 0.1) conserved between sexes, with site specific age composition presented in Table 4. No significant differences in the age of gray triggerfish were observed or attributable to differences among variables (location, site, collection season, or sex). Neither observed FL, nor weight was found to be significant predictors of age.

Growth

Fork length was found to be a statistically significant predictor of weight in male ($r^2 = 0.94$, p = 0.001), female ($r^2 = 0.93$, p = 0.001) (Figure 2) and combined gray triggerfish ($r^2 = 0.94$, p = 0.001) (Figure 3) with relationships detailed in Table 5.

The von Bertalanffy FL-at-age three parameter growth curve calculated for females (FL = 313×1 -e^{-0.9(t+1.624)}), males (FL = 341×1 -e^{(-0.9(t+1.606)}) and combined (FL = 326×1 -e^{(-0.9*(t+1.706)}) (mm) (Figure 4). Calculated FL-at-age were not statistically different among the combined (F $_{(1,122)} = 0.06$, p = 0.81), male (F $_{(1,112)} = 0.01$, p = 0.92), and female (F $_{(1,112)} = 7.26 \times 10^{-5}$, p = 0.99). Additionally, no observed significant difference (F $_{(13,82)} = 1.509$, p = 0.11) could be identified among calculated FL(s)-at-age when compared to six previous studies of gray triggerfish growth (Johnson & Saloman, 1984; Escorriola, 1991; Ingram, 2001; Moore, 2001; Bernardes, 2002;

Burton et al., 2014; Kacem et al., 2015b) throughout the natural range of the gray triggerfish (Figure 5) with the FL-at-age equations compared among studies detailed in Table 6.

Reproductive Characteristics

Sex Ratio

The overall sex ratio for this study was 1:1 male to female. However, sex ratio differed at the two inshore sites, but not at the offshore site. The site PI ($\chi^2 = 5.0$, p = 0.025) was dominated by females and the PM site ($\chi^2 = 6.081$, p = 0.014) was dominated by males.

Reproductive Status

All ovarian and testicular reproductive stages were observed in female (Figure 6) and male (Figure 7) gray triggerfish, respectively. Female gray triggerfish sampled in July had the greatest average GSI at 8.4. Gray triggerfish caught in June, July, and August had a mean GSI ≥ 3.3, greater than the other months sampled (Figure 8). From June to August 91.7%, of ovaries sampled were identified as developing, spawn capable, actively spawning, or regressing. This indicated a peak spawning season observed from June to August, with a peak spawning month in July (Figure 8). While nesting behavior was observed at all collection sites (pers. obs.), histological assessments identified hydrated oocytes from a female collected at PM, which was the first confirmation of the use of artificial reefs by gray triggerfish throughout ontogeny in the northwest Gulf of Mexico region.

Maturity

Proportional FL and weight at maturity were calculated for gray triggerfish females only. Females exhibited 50% maturity (FL $_{50}$) at 230 mm FL (Figure 9a) and 50% maturity (Wg $_{50}$) at a weight of 325 g (Figure 9b).

Reproductive Output

Batch fecundity as a function of FL or weight were generated to compare results among studies of gray triggerfish populations in the Gulf of Mexico (Figure 10) with observed batch fecundity, batch fecundity ranges for females above FL_{50} and Wg_{50} , and summary statistics presented in Table 7. Log transformed batch fecundity as a function of log transformed weight was found to display the best fit (Log BF = 3.994 x Log ($Wg^{0.37}$), r^2 = 0.40) (Figure 10) with linear and power relationships (Figure 11) described in Table 8. Oocyte distribution was not observed to differ significantly with regard to lobe (right or left) or lobe region (top, middle, lower, bottom). Age was a poor predictor of batch fecundity and was excluded (data not shown).

Females used to calculate batch fecundity as a function of FL were similar to sizes examined by Ingram (2001) and Lang & Fitzhugh (2015) (Figure 12). Batch fecundity, as a function of FL, estimates were statistically different among studies (F $_{(3,99)}$ = 5.360, p < 0.05). In addition, batch fecundity as a function of weight was significantly different among studies (F $_{(2,99)}$ = 4.378, p < 0.05).

CHAPTER IV

DISCUSSION & IMPLICATIONS

Morphometrics

Length and Weight

Longer, heavier, and older fish were expected to be observed on artificial reefs further from shore. This phenomenon was observed by Alexander (2015), in *L. campechanus* which share a similar place within the trophic dynamics on artificial reefs (Thera & Rumbold, 2014). While no significant difference in FL was observed among sites in this study, on average gray triggerfish increased in FL and weight as sites increased their distance from shore. Whether this phenomenon has been observed in populations of gray triggerfish on artificial or natural habitats elsewhere in the Gulf of Mexico is unknown.

Studies in the Gulf of Mexico and off the coast of Brazil have identified sexual dimorphism and differences in growth between males and females (Ingram, 2001; Bernardes, 2002; Burton et al., 2014; Allman et al., 2017) supporting differences in FL and weight between male and female gray triggerfish observed at artificial reefs in the northwest Gulf of Mexico.

Sex Ratio

Sex ratios varied at each sampling site: gray triggerfish sexed at the offshore site (LB) were found to adhere to a 1:1 sex ratio. Although only 19 females to 11 males were counted, it is

tempting to speculate that this sex ratio weighted towards females would be retained if more fish were observed at that site.

Macroscopic and histological assessments of gray triggerfish from previous studies support these findings with populations observed having a female skew as detailed by SEDAR (2015). However, whether a 1:1 sex ratio accurately reflects the population of this region remains unclear as findings from this study and others (Fitzhugh et al., 2015; Gulf State Marine Fishery Council, 2015) have observed populations with a close to 2:1 female bias at two of three sampled sites. Whether environmental or biological factors influenced sex ratio at sampled sites has not been determined; previous investigations of habitat use (Addis et al., 2007; Herbig & Szedlmayer, 2016; McKinzie & Szedlmayer, 2017) and spawning behavior (Ingram, 2001; Simmons, 2001) may provide further insights into the observed imbalance.

Gray triggerfish were observed to increase their average space utilization on artificial reefs in months before and after the peak spawning season (from June to August) in the Gulf of Mexico (Lang & Fitzhugh, 2015). This activity increase before the spawning is likely related to acquisition of both optimal nesting grounds and mates with a return to residential reefs accounting for the post-peak spawning season increase.

Males form harems of up to five females and aggressively protect their nesting sites and females (Lieske & Myers, 1999; Simmons & Szeldmayer, 2011). Dominant males can drive submissive males from coveted breeding females and nesting sites. The displacement of submissive males increases the search area for females which have not been recruited into harems. Additionally, female aggregation around optimal nesting habitats might contribute to sex-ratio imbalances. Whether a combination of factors aggregates males onto suboptimal habitat or aggregates females at optimal habitat is speculative at this time.

Age

Due to the lack of significant differences observed and challenges associated with identification of homogeneous age subsets among sites, age structure of gray triggerfish may be considered similar across all sites in this study. Ages of fish sampled were generally restricted to the younger third (1-5 years) of the known age range (i.e., 0-15 years) and comprised only half of the ages (0-10 years) typically observed at the reefs sampled throughout the Gulf of Mexico (SEDAR, 2015). This feature is not observed at other artificial reef sites in the Gulf of Mexico (Ingram, 2001; Lang & Fitzhugh 2015).

Growth

von Bertalanffy Length-at-Age

Gray triggerfish on artificial reefs in the northwest Gulf of Mexico grow rapidly from < 1 to ~ 1.5 -2.0 years of age before growth slows and maximum mean size is achieved for the region (Figure 5). However, the value of the variables L_{∞} and k from the von Bertalanffy growth curves generated in this study are inconsistent with previous studies of this species (Johnson & Saloman, 1984; Escorriola, 1991; Ingram, 2001; Moore, 2001; Bernardes, 2002; Burton et al., 2014; Kacem et al., 2015b). The values observed in this study were influenced by a lack of individuals of age > 5 and fish which did not grow to larger sizes at higher ages. A highly variable FL at age was observed in the sampled population, with average FL being less than the previous age assignment in 14 of 24 (58%) occasions.

This study did not force t_0 through zero, as it produced FL-at-age estimates which were inconsistent with the observed dataset. It is of note that von Bertalanffy length-at-age equations

used for comparisons among studies engaged in this practice (Johnson & Saloman, 1984; Escorriola, 1991; Bernardes, 2002; Kacem et al., 2015b).

Observed population FL-at-age equations could not be used here to represent growth throughout the lifespan of gray triggerfish because of the absence of larger and older fish. When the FL-at-age of fish < 1 to 5 years of age was estimated at 1.0-year intervals and compared to the FL-at-age findings reported in previous studies (Johnson & Saloman, 1984; Escorriloa, 1991; Moore, 2001; Ingram, 2001; Bernardes, 2002; Burton et al., 2014; Kacem et al., 2015b) (Table 6) no significant difference could be observed among studies. Post-hoc testing revealed populations which were the least similar when collected from the geographical region most distant from this study (Kacem et al., 2015b). When Gulf of Mexico-exclusive studies are compared (Figure 7), no significant differences are evident among studies and post-hoc testing revealed the populations which were the least similar in length-at-age were sampled from the greatest geographical distance from this study (Escorriola, 1991).

The absence of individuals older than age 5 and larger than \sim 420 mm was of interest as individuals both older and larger were observed in previous studies conducted on artificial reefs in the Gulf of Mexico (Johnson & Saloman, 1984; Ingram, 2001; Burton et al., 2014). It is unknown at this time if the structure and distribution of the habitats surveyed in previous studies contributed to observed differences in populations of gray triggerfish.

Differences in collection methodologies are likely to have contributed to this outcome; of particular note was the absence of commercial fishery catch; however, the absence of statistical differences in length at ages < 1-5 suggest that methodology alone does not account for the purported size and age bias reported here.

Reproductive Status

Reproductive Characterization

Gray triggerfish at all life stages are observed on artificial reefs throughout the Gulf of Mexico (MacKichan & Szedlmayer, 2007; Simmons & Szedlmayer, 2011; Allman et al., 2017) and the identification of spawning-capable and spawning-active individuals (male and female) at sites sampled in this study through histological characterization confirms that artificial reefs in the northwest Gulf of Mexico are suitable habitat for gray triggerfish throughout their ontogeny.

Female fish were found at peak GSI just prior to the onset of spawning, as supported by histological observations of this study. A July GSI peak of females mirrors other studies of gray triggerfish from the Gulf of Mexico (Kacem et al. 2015b; Lang & Fitzhugh, 2015;). Average female GSI observed throughout the peak spawning season in this study was > 3, similar values were also reported by Lang & Fitzhugh (op. cit.). A peak GSI was also observed in July for male fish during; however, the GSI change for males is small (0.1-1.05) as compared to females (0.3-11). Most females were identified as either spawn capable or actively spawning during the month of July here and by others (Lang & Fitzhugh, op. cit.). Reproductive characters have been previously quantified for gray triggerfish on artificial reefs in the Gulf of Mexico with findings similar to those reported here (Kjesbu, 2009; Lang & Fitzhugh, op. cit.).

Maturity

Fork length at 50% maturity of females in this study was different than reported by other studies. For example, Kacem et al. (2015a) observed that female size at maturity had \sim 200 mm FL and males \sim 210 mm FL. Ismen et al. (2004) calculated 50% maturity size as \sim 130 mm FL

for both sexes. Fitzhugh et al. (2015) reported 50% female maturity at \sim 159 mm FL which was markedly different form Ismen et al. (2004), Kacem et al. (2015a) and this study.

Differences in FL at maturity may be attributed to a shortage of < 200 mm FL individuals in this study's samples and perhaps to geospatial differences in the areas studied. No females below 230 mm FL were collected in this study while in all other studies the sampled size range included individuals having < 200 mm FL, this is due in part to differences in sampling method which included a lack of access to commercial (trawl) efforts which readily collects larval and post larval fishes. Notably, all female gray triggerfish collected in this study were larger than the FL50 calculated; however, this does not imply that all females collected exhibited maturity, only that greater than 50% of collected individuals had reproductive histology which reflected characteristics of maturity.

Also, of note is the geographic area of study for Ismen et al. (2004) and Kacem et al. (2015b) which were performed in the Mediterranean Sea, while Fitzhugh et al. (2015) and this study were performed in the northern Gulf of Mexico. Life history estimations from multiple studies suggest regional discrepancies in growth rates are observed among gray triggerfish populations (Allman et al., 2017). These differences in growth can affect maturation and are a likely source of variation among studies.

Batch Fecundity

Females selected to calculate batch fecundity as a function of FL were similar in FL to those examined by Ingram (2001) and Lang & Fitzhugh (2015); however, batch fecundity as a function of FL estimates, were found to differ statistically among studies (F $_{(3,99)}$ = 5.360, p = 0.01). Post-hoc testing identified this study's estimations, which shared an equation format (i.e.,

linear or power functions), not to be significantly different from equations of the same structure of Ingram (2001) or Lang & Fitzhugh (2015). Deviations among batch fecundity as a function of length were observed between this study, Ingram (2001) and Lang & Fitzhugh (2015) due to differences in equation format. Batch fecundity as a function of weight was also significantly different among studies (F $_{(2,99)}$ = 4.378, p = 0.013). Post-hoc testing revealed no statistical similarities irrespective of differences in equation structure when compared to the equation provided by Ingram (op. cit.).

Longer and heavier fishes produce a greater number of mature oocytes than smaller and lighter members of the same population (Hixon et al., 2014). While Ingram (2001) found age a fair predictor of batch fecundity in gray triggerfish, it was a poor indicator of batch fecundity for individuals collected on the artificial reefs off the coast of south Texas. This is due in part to FL and weight ranges which overlap several age groupings. Additionally, individuals above 435 mm FL, 1.3 kg weight, and age 5.5 years were not included in this study.

Population Structure and Implications

Artificial structures and natural reefs throughout the Gulf of Mexico support populations of gray triggerfish with larger and older individuals. However, absence of fish > 435 mm FL and age > 5.5 years suggests that artificial reefs off the south Texas coast either do not support older, larger gray triggerfish or unidentified effects were responsible for the exclusion of larger and older fish at the sampled sites (Johnson & Saloman, 1984; Moore, 2001; Ingram, 2001; MacKichan & Szedlmayer, 2007; Herbig & Szedlmayer, 2016). This species distribution ranges from Nova Scotia to Argentina. Temperate and subpolar populations are exposed to a broader range of conditions which may contribute to selecting for subpopulation, for example, based on

size and age as reported here. Environmental variables are therefore unlikely to be the sole cause for the comparatively small age and size of gray triggerfish observed.

The frequency and intensity of fishing events occurring over artificial reefs in the northwest Gulf of Mexico sampled in this study is unknown; however, it is well established that the sampled sites are targeted year-round by commercial, recreational, and even illegal international and illegal local efforts (pers. obs.).

Texas Parks and Wildlife Department is responsible for setting legal fishing regulations in state waters, with minimum catch size set at 406 mm (16 in) FL with a daily bag limit of 20 as of January 1st, 2018 (TPWD, 2017). With the rare exception of relic natural hard bottom habitats, artificial reefs provide a relatively rare substrate for gray triggerfish in the northwest Gulf of Mexico (Mueller, 2012) easily accessible to commercial and recreational interests. Gray triggerfish are rarely the specific target of fishing efforts in the northwest Gulf of Mexico; however, they and other reef fishes are not strictly regulated in Texas state waters compared to other states around the Gulf of Mexico and federal waters (NOAA 2015; Alabama Department of Conservation and Natural Resources, 2017; Florida Fish and Wildlife Conservation Commission, 2017; Gulf of Mexico Fishery Management Council, 2017; Louisiana Department of Wildlife and Fisheries, 2017; Mississippi Department of Marine Resource, 2017; TPWD, 2017). While this study's population produced a growth curve which predicted gray triggerfish will rarely reach legal catch size, growth curves of previous studies identified individuals reaching legal catch (~ 405 mm FL) sizes among the ages of 4 to 6 years (Johnson & Saloman, 1984; Escorriola, 1991; Ingram, 2001; Moore, 2001; Bernardes, 2002; Burton et al., 2014; Kacem et al., 2015b), the same age range that is rare or absent from this study.

The US Federal fishery for gray triggerfish was in moratorium as of December 2017 and, while this measure was intended to bolster the stock, the majority of artificial reefs in south Texas reside in state waters (TPWD, 2016) and were open to fishing. While the impact of Texas fishery management of gray triggerfish is difficult to assess at this time, gray triggerfish recreational fisheries have been closed or highly regulated off all other US states bordering the Gulf of Mexico with the exception of Mississippi (Alabama Department of Conservation and Natural Resources, 2017; Florida Fish and Wildlife Conservation Commission, 2017; Gulf of Mexico Fishery Management Council, 2017; Louisiana Department of Wildlife and Fisheries, 2017; Mississippi Department of Marine Resources, 2017; TPWD, 2017).

While anthropogenic factors cannot be the exclusive cause for population dynamics (predation, habitat availability, resource availability, and recruitment are poorly studied in this species) on the artificial reefs in the northwest Gulf of Mexico, the trends reported here have a worrying implication for fishery management.

Fishery Management Implications

Previous studies of the early life history and genetic distribution of larval gray triggerfish reported that larvae are capable of traveling great distances (> 4,000 km) before recruitment (Antoni et al., 2011; Antoni & Saillant, 2017) and a local retention to reef substrates (Simmons & Szeldmayer, 2011). The magnitude of local larval retention is unknown; genetic relationships examined in the Gulf of Mexico (Antoni & Saillant, op. cit.) demonstrated that western Gulf of Mexico gray triggerfish populations provide a source of larvae and juveniles fish which travel along the Mexican current and Gulf Loop current to northern and northeastern regions (Antoni & Saillant, op. cit.). This dispersal pattern suggests that impacts to gray triggerfish populations

from the northwest and south Texas can affect the overall population dynamics in the Gulf of Mexico.

Implications for reproductive capacity and selective genetic drift are of utmost concern in age-truncated populations. Gray triggerfish reach sexual maturity by age 1 or 2 years (Lang & Fitzhugh, 2015), and that larger fish produce more oocytes has been established (Hixon et al., 2014), but whether older gray triggerfish produce a greater number of oocytes irrespective of size remains unknown. While gray triggerfish in this region have been found to utilize artificial reefs during spawning events, if and how fishing affects spawning in this region remains to be determined. Additionally, gray triggerfish from this study's populations display a large overlap in size across age bins of one year. In 30% of cases individuals are 100 mm different in length at the same age. The observed variation in size at age suggested that individuals that reach large (> 400 mm FL) sizes at younger ages (< 4 years) may be targeted by fishing efforts and any individual which grows quickly would not be provided the opportunity to produce offspring. Without the input of large quick growing gray triggerfish there is potential for a decrease in mean size across the region.

If results from this study are representative of the population structure in the study region, given that older (larger) fish produce more mature oocytes than younger (smaller) fish implications exist for the reproductive capacity of the population. Absence of older, and by proxy larger fish conditions stock replenishment on a smaller and less fecund proportion of the gray triggerfish population.

Gulf-wide populations of gray triggerfish have been in decline, regardless of stock rebuilding plans enacted in the early 2000s, and as a result new restriction on the fishery have been set in a number of Gulf of Mexico state waters and federal waters (Gulf of Mexico Fishery

Management Council, 2018). Artificial reefs have been identified as fishery stock enhancement tools (Bombace et al., 1994; Bortone et al., 1994; Streich, 2017); however, without adequate management the beneficial increase in biomass afforded by these structures is negligible because of potential impacts by local recreational and commercial fishing efforts.

REFERENCES

- Addis, D. T., Patterson, W. F., & Dance M. A. (2007). Site fidelity and movement of reef fishes tagged at unreported artificial reef sites off NW Florida. *Proceedings of the Gulf and Caribbean Fisheries Institute*, 60, 297-304.
- Ahmad, W. M. A. W., Piah R. M., Aleng, N. A., Zakaria, S. B., Halim, N. A., Hasan, R., & Mokhtar. K. (2015). A Special Approach of Von Bertalanffy Growth Formula for the Small Sample Size. *Middle-East Journal of Scientific Research*. 23(9), 2299-2301.
- Alabama Department of Conservation and Natural Resources: Marine Resource Division. (2017). Recreational size, daily creel and possession limits for state waters revised May 2017. Pages 1-2. Public Summary, Montgomery, Alabama.
- Alexander, R. J. (2015). Comparing reproductive capacity of inshore and offshore Red Snapper, *Lutjanus campechanus*, on artificial reefs in the western Gulf of Mexico. Master's thesis. University of Texas Brownsville, Brownsville, Texas.
- Allman, R. J., Fioramonti, C. L., Patterson, F. W., & Pacicco, A. E. (2015). Validation of annual growth zone formation in Gray Triggerfish (*Balistes capriscus*) dorsal spines, fin rays, and vertebrae. Pages 1-18. Technical Report, North Charleston, South CarolinaAllman,
- R. J., Patterson, F. W., Fioramonti, C. L., & Pacicco, A. E. (2017). Factors affecting estimates of size at age and growth in Gray Triggerfish *Balistes capriscus* from the northern Gulf of Mexico. *Journal of Fishery Biology*, 92(2), 386-389.
- Antoni, L., Emerick, N., & Saillant, E. (2011). Genetic variation of gray triggerfish in U.S. waters of the Gulf of Mexico and Western Atlantic Ocean as inferred from mitochondrial DNA sequences. *North American Journal of Fisheries Management*, 4(31), 714-721.
- Antoni, L., & Saillant, E. (2017). Spatial connectivity in an adult-sedentary reef fish with extended pelagic larval phase. *Molecular Ecology*, (0), 1-11.
- Arney, R. N., Froelich, C. Y. M., & Kilne, R. J. (2017). Recruitment patterns of juvenile fish at an artificial reef area in the Gulf of Mexico. *Marine and Coastal Fisheries*, 9(1), 79-92.
- Bernardes, R. A. (2002). Age, growth and longevity of the gray triggerfish *Balistes capriscus* (Tetradontiformes: Balistidae), from the southeastern Brazilian coast. *Scientia Marina*, 2(66), 167-173.

- Bollinger, M. A., Kline, R. J. (2017). Validating sidescan sonar as a fish survey tool over artificial reef. *Journal of Coastal Research*, 33(6), 1397-1407.
- Bombace, G., Fabi, G., Fiorentini, L., & Speranza, S. (1994). Analysis of the efficacy of artificial reefs located in five different areas of the Adriatic Sea. *Bulletin of Marine Science*, 2(55), 559-580.
- Bortone, S. A. (1998). Resolving the attraction-production dilemma in artificial reef research: some yeas and nays. *Fisheries*, 3(23), 6-10.
- Bortone, S. A., Van Tassell, J., Brito, A., Falcon, J. M., Mena. J. & Bundrick, C. M. (1994). Enhancements of the nearshore fish assemblages in the Canary Islands with artificial reef habitats. *Bulletin of Marine Science*, 2-3(55), 602-608.
- Branco, I. S. L., Viana, D. L. R., Félix, T. S., Véras, D. P., & Hazin, F. H. V. (2013). Oocyte development and ovarian maturation of the Black Triggerfish, *Melichthys niger* (Actinopterygii: Balistidae) in São Pedro e São Paulo Archipelago, Brazil. *Neotropical Ichthyology*, 3(11), 597-606.
- Brock, R. E. (1994). Beyond fisheries enhancement: artificial reefs and ecotourism. *Bulletin of Marine Science*, 2-3(55), 1181-1188.
- Brown-Peterson, N. J., Wyanski, D. M., Saborido-Rey, F., Macewicz, B. J., & Lowerre-Barbieri, S. K. (2011). A standardized terminology for describing reproductive development in fishes. *Marine and Coastal Fisheries*, 1(3), 52-70.
- Burns, K. M., & Froeschke, J. T. (2012). Survival of Red Grouper (*Epinephelus morio*) and Red Snapper (*Lutjanus campechanus*) caught on J-hooks and circle hooks in the Florida recreational and recreational-for-hire fisheries. *Bulletin of Marine Science*, 88(3), 633-646.
- Burton, M. L., Potts, J. C., & Carr, D. R. (2014). Age, growth, and mortality of gray triggerfish (*Balistes capriscus*) from the southeastern United States. *Fishery Bulletin*, 1(113), 27-39.
- Carr, M. H., & Hixon, M. A. (1997). Artificial reefs: the importance of comparisons with natural reefs. *Fisheries*, 22(4), 28-33.
- Dickens, L. C., Goatley, C. H. R., Tanner, J. K., & Bellwood, D. R. (2011). Quantifying relative diver effects in underwater visual censuses. *PLoS One*, 6(4), e18965.
- Escorriola, J. I. (1991). Age and growth of the Gray Triggerfish, *Balistes capriscus*, from the southeastern United States. Master's thesis. University of North Carolina Wilmington, Wilmington, North Carolina.

- Fitzhugh, G. R., Lyon, H. M., & Barnett, B. K. (2015). Reproductive parameters of gray triggerfish (*Balistes capriscus*) from the Gulf of Mexico: sex ratio, maturity and spawning fraction. Pages 1-11. Technical Report, North Charleston, South Carolina.
- Florida Fish and Wildlife Conservation Commission. (2017). Florida saltwater recreational fishing regulations 2017. Pages 1-48. Public Summary, Tallahassee, Florida.
- Froehlich, C. Y. M., and Kline, R. J. (2015). Using fish population metrics to compare the effects of artificial reef density. *PLoS ONE*, 10(9), e0139444.
- Gulf of Mexico Fishery Management Council. (2018). Recreational fishing regulations for Gulf of Mexico federal waters. Pages 1-40. Public summary, Tampa, Florida.
- Gulf of Mexico Fishery Management Council. (2017). Recreational fishing regulations for the Gulf of Mexico federal waters: for species managed by the Gulf of Mexico fishery management council. Pages 1-40. Policy Summary, Tampa, Florida.
- Gulf State Marine Fishery Council, Southeast Data, Assessment, Review. 2015. SEDAR 43, Stock assessment for Gulf of Mexico Gray Triggerfish. Pages 193. Technical Report, Miami, Florida.
- Herbig, J. L., & Szedlmayer, S. T. (2016). Movement patterns of Gray Triggerfish, *Balistes capriscus*, around artificial reefs in the northern Gulf of Mexico. *Fisheries Management and Ecology*, 23(5), 418-427.
- Hicks, D., & Cintra-Buenrostro, C. E. (2008). Annual progress report for Texas Clipper reef biological monitoring and evaluation program- Year 1. Pages 1-13. Technical Report, Brownsville, Texas.
- Hixon, M., Johnson, D., & Sogard, S. (2014). BOFFFFs: on the importance of conserving old-growth age structure in fishery populations. *ICES Journal of Marine Science*, 71(8), 2171-2185.
- Hood, P. B., & Johnson, A. K. (1997). A study of the age structure, growth, maturity schedules and fecundity of Gray Triggerfish (*Balistes capriscus*), Red Porgy (*Pagrus pagrus*), and Vermilion Snapper (*Rhomboplites aurorubens*) from the eastern Gulf of Mexico. Marine Fisheries Initiative, Final Report FO499-95-F, St. Petersburg, Florida.
- Hunter, J. R., & Macewicz, B. J. (1985). Measurement of spawning frequency in multiple spawning fishes: an egg production method for estimating spawning biomass of pelagic fish, application to the Northern Anchovy, *Engraulis mordax*. Pages 1-20. Technical Report, La Jolla, California.
- IBM Corp. Released. (2013). IBM SPSS Statistics for Macintosh, Version 23.0. Armonk, NY: IBM Corp.

- Ingram, G. W. (2001). Stock structure of the Gray Triggerfish, *Balistes capriscus*, on multiple spatial scales in the Gulf of Mexico. Ph.D. Dissertation. University of South Alabama, Mobile, Alabama.
- Ismen, A., Turkoglu, M., & Yigin, C. C. (2004). The age, growth and reproduction of gray triggerfish (*Balistes capriscus*, Gmelin 1789) in Skenderun Bay. *Pakistan Journal of Biological Science*, 7(12), 2135-2138.
- Johnson, A. G., & Saloman, C. H. (1984). Age, growth, and mortality of the gray triggerfish, *Balistes capriscus*, from the northeastern Gulf of Mexico. *Fisheries Bulletin* (82), 485-492.
- Kacem, H., Boudaya, L. & Neifar, L. (2015a). Gonadal maturation and histological observations of the grey triggerfish *Balistes capriscus* Gmelin, 1789 (Teleostei:Balistidae) in the Gulf of Gabes, Tunisia. *Journal of Coastal Life Medicine*, 3(5), 341-347.
- Kacem, H., Boudaya, L., & Neifar, L. (2015b). Age, growth and longevity of the Grey Triggerfish, *Balistes capriscus* Gmelin, 1789 (Teleostei, Balistidae) in the Gulf of Gabe's, southern Tunisia, Mediterranean Sea. *Journal of the Marine Biological Association of the United Kingdom*, 95(5), 1061-1067.
- Kjesbu, O. S. (2009). Applied fisheries reproductive biology: contribution of individual reproductive potential to recruitment and fisheries management. Pages, 321-366 *in* (T. Jakobsen, M. J. Fogarty, B. A. Megrey, and E. Moksness (editors)). Fish Reproductive Biology: Implications for Assessment and Management, 2nd edition. John Wiley and Sons, Oxford.
- Lang, T. E., & Fitzhugh, G. R. (2015). Oogenesis and fecundity type of gray triggerfish in the Gulf of Mexico. *Marine and Coastal Fisheries*, 1(7), 338-348.
- Lieske, E., & Myers, R. (1999). Coral reef fishes: Caribbean, Indian Ocean and Pacific Ocean including the Red Sea. Princeton Press, Princeton, New Jersey.
- Lingo, M. E. & Szedlmayer, S. T. (2006). The influence of habitat complexity on reef fish communities in the northeastern Gulf of Mexico. *Environmental Biology of Fishes*, 76, 71-80.
- Lombardi, L., Allman, R., Pacicco, A. (2015). Description of age data and estimated growth for gray triggerfish from the northern Gulf of Mexico: 2003-2013. Pages 34. Technical Report, North Charleston, South Carolina.
- Louisiana Department of Wildlife and Fisheries. (2017). Louisiana 2017 fishing regulations, Pages 68. Public Summary, Baton Rouge, Louisiana.

- Lyczkowski-Shultz, J., Hanisko, D. S., & Zapfe, G. A. (2003). Review of the early life history of gray triggerfish, *Balistes capriscus*, with a summary of data from SEAMAP plankton surveys in the Gulf of Mexico: 1982, 1984-2002. Pages 38. Technical Report, New Orleans, Louisiana.
- MacKichan, C. A., & Szedlmayer, S. T. (2007). Reproductive behavior of the gray triggerfish, Balistes capriscus, in the northeastern Gulf of Mexico. Gulf and Caribbean Fisheries Institute, (59), 231-235.
- McKinzie, M., & Szedlmayer, S. T., (2017). Gray triggerfish movement pattern, residency and mortality on artificial reefs in the northern Gulf of Mexico. 147th Annual American Fisheries Society, Tampa, Florida, United States.
- Mississippi Department of Marine Resources. (2017). Guide to Mississippi saltwater fishing, rules and regulations. Pages 40. Public Summary, Biloxi, Mississippi.
- Moore, J. L. (2001). Age, growth and reproductive biology of the gray triggerfish (*Balistes capriscus*) from the southeastern United States. Master's thesis. College of Charleston, Charleston, South Carolina.
- Mueller, M. (2012). Artificial structure and hard-bottom spatial coverage in the Gulf of Mexico. Pages 16. Technical Report, North Charleston, South Carolina.
- National Oceanographic and Atmospheric Administration, Gulf of Mexico Fishery Management Council. (2015). Red Snapper Quota 2015-2017+. Pages 73. Policy Summary, Tampa, Florida.
- Nelson, B. D., & Bortone, S. A. (1996). Feeding guilds among artificial reef fishes in the northern Gulf of Mexico. *Gulf of Mexico Science*, 14(2), 66-80.
- Randall, J. E. (1967). Food habitats of the West Indies. *Studies in Tropical Oceanography*, 5, 655-847.
- SEAMAP. (2012). Southeast Monitoring and Assessment Program vertical line survey protocol. Pages 1-120. Gulf States Marine Fisheries Commission, Ocean Springs, Mississippi.
- Sfakiotakis, M., Lane, D. M., & Davies, J. B. C. (1999). Review of Fish Swimming Modes for Aquatic Locomotion. *IEEE Journal of Oceanic Engineering*, 24(2), 237-252.
- Simmons, C. M. (2001). Gray triggerfish, *Balistes capriscus*, reproductive behavior, early life history, and competitive interactions between Red Snapper, *Lutjanus campechanus*, in the northern Gulf of Mexico. Ph.D. Dissertation. Auburn University, Auburn, Alabama.
- Simmons, C. M. & S. T. Szedlmayer. 2011. Recruitment of age-0 gray triggerfish to benthic structured habitat in the northern Gulf of Mexico. *Transactions of the American Fisheries Society*, 140, 14-20.

- Sokal, R. R., & Rohlf, F. J. (2012). Biometry, 4th edition. W.H. Freeman and Company, London.
- Southeast Data Assessment and Review. 2015. SEDAR 43 Stock assessment for Gulf of Mexico gray triggerfish. Pages 1-193. Technical Report, North Charleston, South Carolina.
- Streich, M. K., Ajemian, M. J., Wetz J. J., Williams, J. A., Shipley, J. B., & Stuntz G. W. (2017). A Comparison of Size Structure, Age, and Growth of Red Snapper from Artificial and Natural Habitats in the Western Gulf of Mexico. *Transactions of the American Fisheries Society*. 146(4), 762-777.
- Texas Parks and Wildlife. Stephan, C. D., Dansby, B. G., Osburn, H. R., Matlock G. C., Riechers, R. K. & Rayburn R. (1990). Texas Artificial Reef Fishery Management Plan. Pages 1-26. Technical Report, Austin, Texas.
- Texas Parks and Wildlife Department. (2016). Texas artificial reef program material summary, Cycle 21. Pages 1-1. Public Summary, Dickson, Texas.
- Texas Parks and Wildlife Department. (2017). Texas parks and wildlife: outdoor annual, hunting and fishing regulations. Pages 1-108. Public Summary, Austin, Texas.
- Thera, J. C. & Rumbold, D. G. (2014). Biomagnification of mercury through a subtropical coastal food web off Southwest Florida. Environmental Toxicological Chemistry, 33, 65-73.
- Wilson, C. A., Nieland, D. L., & Stanley, A. L. (1995). Age, growth, and reproductive biology of gray triggerfish (*Balistes capriscus*) from the northern Gulf of Mexico commercial harvest. Marine Fisheries Initiative, Final Report 8, St. Petersburg, Florida.

APPENDIX A

APPENDIX A

TABLES

Table 1. Histological characterization of A) ovaries and B) testes of gray triggerfish. Modified from Kacem et al. (2015a). A) Cell types females: Cortical alveolar = CA; Primary vitellogenic oocytes = Vtg1; Secondary vitellogenic oocytes = Vtg2; Tertiary vitellogenic oocytes = Vtg3; Postovulatory follicles = POFs; B) males: Germinal epithelium = GE; Primary spermatocyte = Sc1; Secondary spermatocyte = Sc2; Primary spermatogonia = Sg1; Secondary spermatogonia = Sg2; Spermatid = St; Spermatozoa = Sz.

	Microscopic characteristic
A) Maturity (Females)	Well-defined cellular organization with the presence of several
I. Immature	unyolked oocytes in perinuclear regions. Only oogonia and
1. Illimature	primary growth.
II. Developing	Oogonia, CA, Vtg1 and Vtg2. No evidence of Vtg3.
III. Spawning capable	All oocyte stages present and abundance of Vtg3.
III. Spawning capable	Hydrated oocytes (translucent) in large quantities and with few
IV. Actively spawning	POFs.
V Dogragaina	Few POFs, atresia (any stage), some residual CA and Vtg1-Vtg2
V. Regressing	oocytes.
VI Pasting	Reorganization of unyolked oocytes to the beginning of a new
VI. Resting	reproductive cycle, and atresia.
B) Maturity (Males)	Microscopic characteristics
I I and the second	Small testes, often clear and threadlike. Only Sg1 present; no
I. Immature	lumen in lobules.
	Small testes but easily identified. Spermatocysts evident along
II. Developing	lobules. Sg2, Sc1, Sc2, St, and Sz can be present in
1 &	
	· · · · · · · · · · · · · · · · · · ·
III. Spawning capable	
8 11	continuous or discontinuous.
	Small and flaccid testes, no milt release with pressure. Residual
	· · · · · · · · · · · · · · · · · · ·
IV. Regressing	1
	·
V. Resting	lobule often absent. Proliferation of spermatogonia throughout
, . 105till5	testes. GE continuous throughout.
III. Spawning capable IV. Regressing	Small and flaccid testes, no milt release with pressure. Residual Sz present in lumen of lobules and in sperm ducts. Widely scattered spermatocysts near periphery containing Sc2, St, Sz. Spermatogonial proliferation and regeneration of GE common in periphery of testes. Small testes, often threadlike. No spermatocysts. Lumen of

Table 2: Fork length (mm) of gray triggerfish collected from three artificial reefs in the northwest Gulf of Mexico. All lengths reported in mm; n = 112; PI = PS-1169L (Port Isabel Reef), PM = PS-1047 (Port Mansfield Reef), LB = PS-1070 (Liberty Ship Reef), Max = maximum, Min = minimum, STD = standard deviation.

Site	Sex	Mean	Max	Min	STD
PI	Female	284	375	235	29
	Male	320	374	262	37
	Total	296	375	235	36
PM	Female	307	345	271	22
	Male	324	380	244	30
	Total	319	380	244	29
LB	Female	328	432	232	44
	Male	355	405	297	30
	Total	338	432	232	41
All Sites	Female	302	432	232	39
	Male	329	405	244	34
	Total	315	432	232	39

Table 3: Weight (g) of gray triggerfish collected from three artificial reefs in the northwest Gulf of Mexico. Abbreviations and sample size as in Table 2.

Site	Sex	Mean	Max	Min	STD
PI	Female	572.1	1,122.1	322.1	167.8
	Male	829.9	1,265.2	443.3	270.9
	Total	658.1	1,265.2	322.1	238.8
PM	Female	684.5	1,033.8	465.0	155.8
	Male	797.4	1,258.5	349.0	194.1
	Total	763.8	1,258.5	349.0	188.8
LB	Female	878.7	1,564.8	302.9	292.6
	Male	1078.1	1,501.8	586.4	261.4
	Total	951.8	1,564.8	302.9	293.7
All Sites	Female	689.8	1,564.8	302.9	250.2
	Male	866.2	1,501.8	349.0	254.0
	Total	771.9	1,564.8	302.9	265.9

Table 4. Age (years) of gray triggerfish collected from three artificial reefs in the northwest Gulf of Mexico. Abbreviations and sample size as in Table 2.

Site	Sex	Mean	Max	Min	STD
PI	Female	2.6	5.2	0.7	1.1
	Male	2.4	4.2	1.0	0.8
	Total	2.5	5.2	0.7	1.0
PM	Female	2.3	4.3	1.1	1.0
	Male	2.2	5.1	0.7	1.0
	Total	2.3	5.1	0.7	1.0
LB	Female	2.8	4.2	1.1	1.1
	Male	3.0	4.2	2.1	0.8
	Total	2.9	4.2	1.1	1.0
All Sites	Female	2.6	5.2	0.7	1.1
	Male	2.4	5.1	0.7	0.9
	Total	2.5	5.2	0.7	1

Table 5. A) Power fit and B) linear fit of weight (g) as a function of fork length (mm) for gray triggerfish collected from three artificial reefs in the northwest Gulf of Mexico.

A) Power			
Sex	Equation	r^2	p
Males	$Wg = 6.40 \times 10^{-5} \times FL^{2.8}$	0.94	0.001
Females	$Wg = 1.54 \times 10^{-4} \times FL^{2.7}$	0.93	0.001
Combined	$Wg = 1.07 \times 10^{-4} \times FL^{2.7}$	0.94	0.001
B) Linear			
Males	$Wg = 7.1 \times FL - 1459.8$	0.94	0.001
Females	Wg = 6.2 x FL - 1189.7	0.93	0.001
Combined	Wg = 6.6 x FL - 1290.1	0.93	0.001

Table 6. Three parameter length-at-age von Bertalanffy growth curves generated for gray triggerfish calculated from this and previous studies. Where L_{∞} = mean asymptotic length where growth = 0, k = growth rate, t_0 = age where length = 0, region = geographic region of specimen collection, combined = both male and female individuals included.

Study	Region	Sex	L_{∞}	k	t_0
This Study	Gulf of Mexico	Combined Males Females	326 341 326	0.9 0.9 0.9	-1.706 -1.606 -1.706
Kacem et al. (2015b)	Mediterranean	Males Females	521 417	0.23 0.24	0.12 0.07
Burton et al. (2014)	Gulf of Mexico	Combined	457	0.33	-1.58
Bernardes (2002)	Brazil	Males Females	519 505	0.26 0.27	-0.04 0.03
Ingram (2001)	Gulf of Mexico	Combined	583	0.18	-1.6
Moore (2001)	Gulf of Mexico	Males Females	521 443	0.17 0.19	2.03 2.26
Escorriola (1991)	Southeastern United States	Combined	571	0.19	-0.15
Jonhson & Saloman (1984)	Gulf of Mexico	Combined	466	0.38	-0.19

Table 7. A) Observed batch fecundity of gray triggerfish, n = 12. B) Calculated batch fecundity as a function of fork length (mm) or total weight (g) for gray triggerfish collected from three artificial reefs in the northwest Gulf of Mexico. Max = maximum, Min = minimum, STD = standard deviation, n = 56.

A) Observed	Max	Min	Mean	STD
	1.11 x 10 ⁶	3.39×10^5	7.36×10^5	2.69 x 10 ⁵
B) Calculated				
Fork Length	1.31 x 10 ⁶	4.06 x 10 ⁵	6.77 x 10 ⁵	2.27 x 10 ⁴
Weight	1.31×10^6	4.06×10^5	6.77 x10 ⁵	2.27×10^4

Table 8. Batch fecundity as a function of morphometrics of gray triggerfish from three studies conducted in the Gulf of Mexico and abroad. Batch fecundity = BF, fork length = FL (mm), weight = Wg (g).

Fork Length (FL)	Equation	r ² value
This study	$BF = 15 \text{ x } FL^{1.88}$ BF = 3,691 x FL - 378,243 $Log BF = 2.79 \text{ x } Log (FL^{0.81})$	0.27 0.17 0.28
Lang & Fitzhugh (2015)	BF = 8,704 x FL - 1,776,483	0.56
Ingram (2001)	BF = $13,573 e^{(0.01 (FL))}$	0.72
Total Weight (Wg)		
This study	$BF = 5,074 \times Wg^{0.76}$ $BF = 685 \times Wg + 274,252$ $Log BF = 3.994 \times Log (Wg^{0.37})$	0.30 0.18 0.40
Ingram (2001)	$BF = 836 \times Wg - 202,904$	0.83

FIGURES

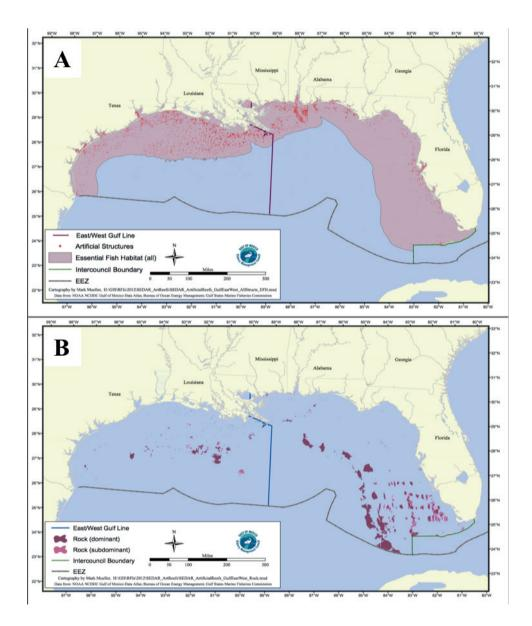


Figure 1. A) Artificial structures distribution in the Gulf of Mexico. B) Hard bottom habitat availability in the Gulf of Mexico. Images adapted from Mueller (2012).

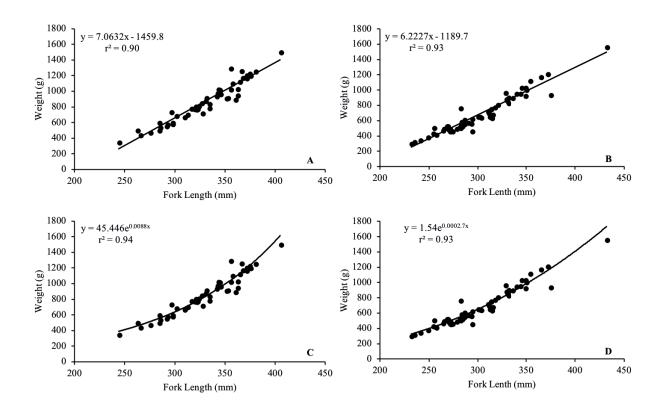


Figure 2. Weight (g) as a function of fork length (mm) for gray triggerfish collected from three artificial reefs in the northwest Gulf of Mexico. A) Linear fit males, B) linear fit females, C) power fit males, D) power fit females. Sample size = n, n males = 56, n females = 56.

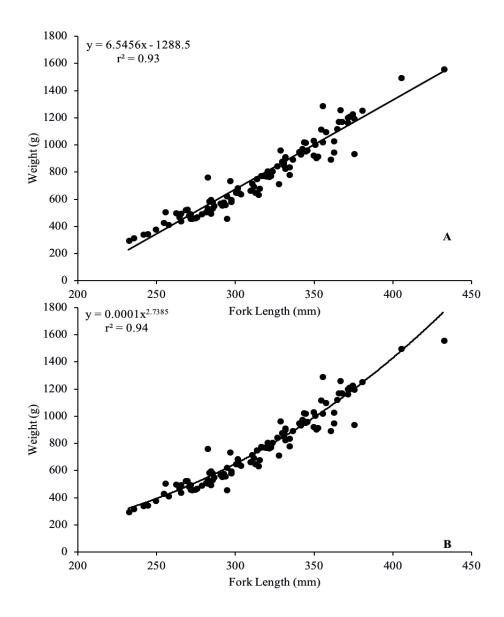


Figure 3. Weight (g) as a function of fork length (mm) for gray triggerfish collected from three artificial reefs in the northwest Gulf of Mexico. A) Linear fit. B) Power fit. n = 112.

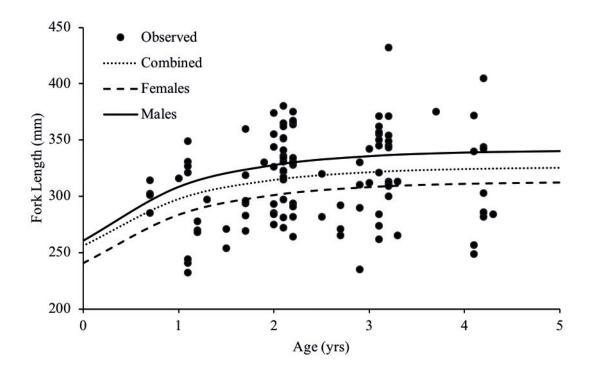


Figure 4. Observed folk length-at-age and the associated three parameter von Bertalanffy length-at-age growth curves for gray triggerfish collected from three artificial reefs in the northwest Gulf of Mexico. For equations from growth curves, see Table 6 n = 112.

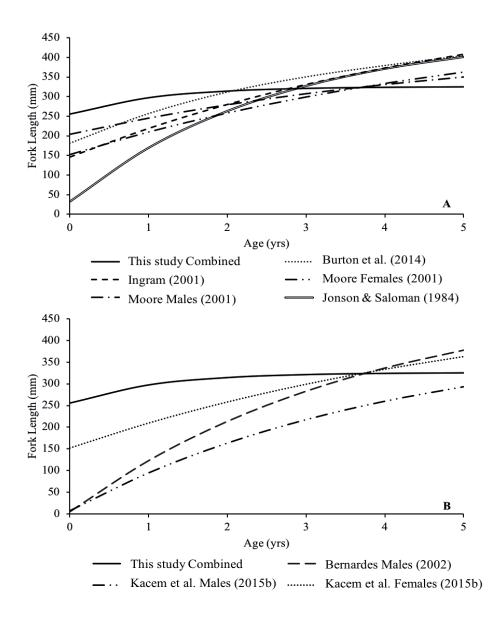


Figure 5: Length-at-age von Bertalanffy growth curves for gray triggerfish for ages 0-5 years. A) Studies from the Gulf of Mexico and this study. B) Studies from international populations and this study for equation details see Table 6.

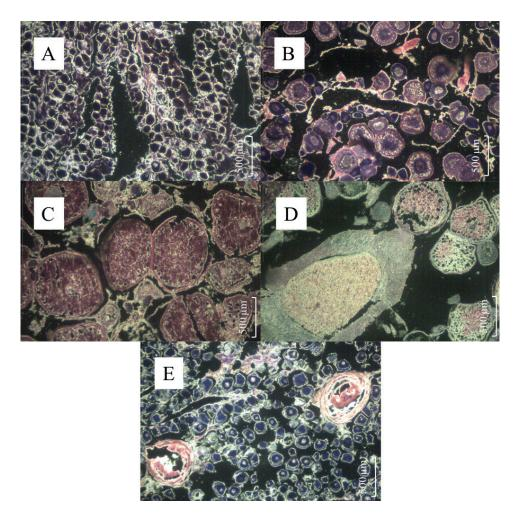


Figure 6. Ovarian stages of gray triggerfish collected from three artificial reefs in the northwest Gulf of Mexico. A) Immature or resting, B) developing, C) spawning capable, D) active spawning, and E) regressing. For descriptions of tissues see Table 1.

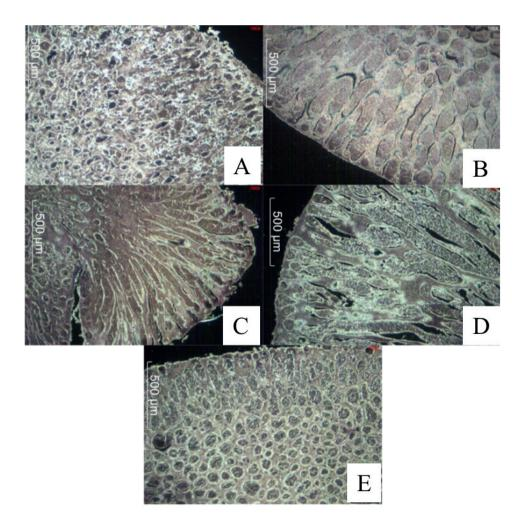


Figure 7. Testis stages of gray triggerfish collected from three artificial reefs in the northwest Gulf of Mexico. A) Immature or resting, B) developing, C) spawning capable, D) active spawning, and E) regressing. For descriptions of tissues see Table 1.

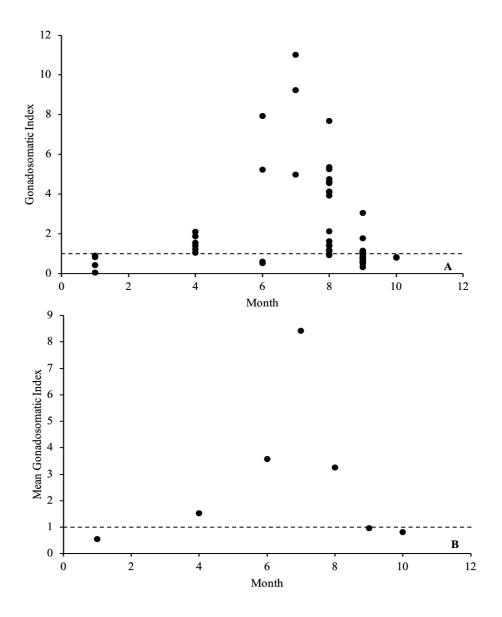


Figure 8. Gonadosomatic index (GSI) of female gray triggerfish on artificial reefs in the northwest Gulf of Mexico by A) month captured throughout the sampled year and B) mean GSI by month. Dashed line represents GSI = 1, individuals expressing an index above 1 are considered spawn capable; n = 56.

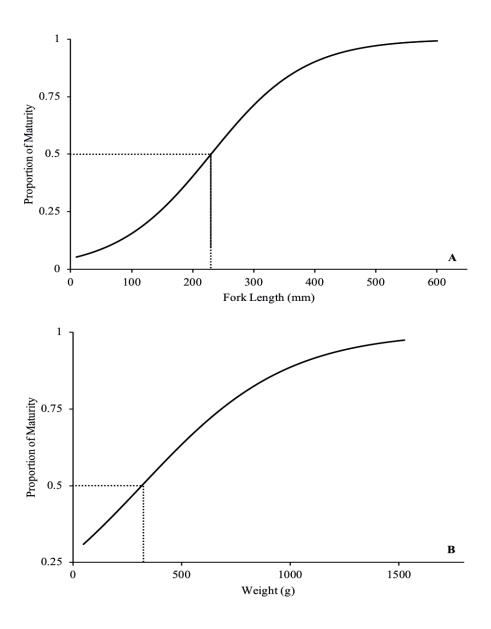


Figure 9. Proportional maturity for female gray triggerfish collected from three artificial reefs in the northwest Gulf of Mexico, A) at fork length (mm) where proportion mature = $1/1 + e^{(-2.999 + 0.013 * FL)}$; B) at weight (g) where proportional maturity = $1/1 + e^{(-0.955 + 0.003*Wg)}$, n = 56.

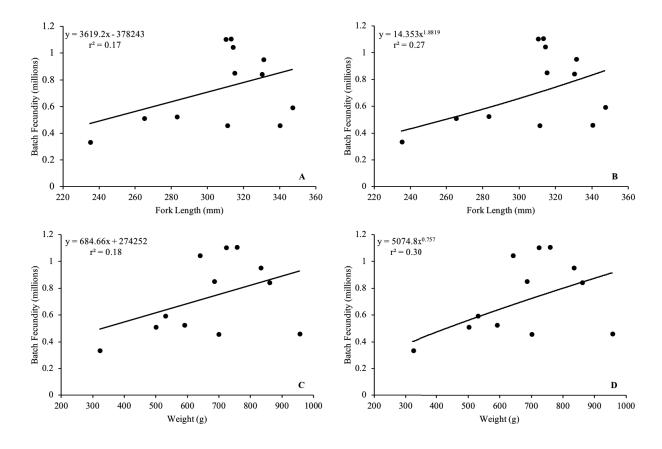


Figure 10. Log-transformed batch fecundity as a function of log transformed A) Fork length (mm) and B) weight (g) for gray triggerfish collected from three artificial reefs in the northwest Gulf of Mexico, n = 12.

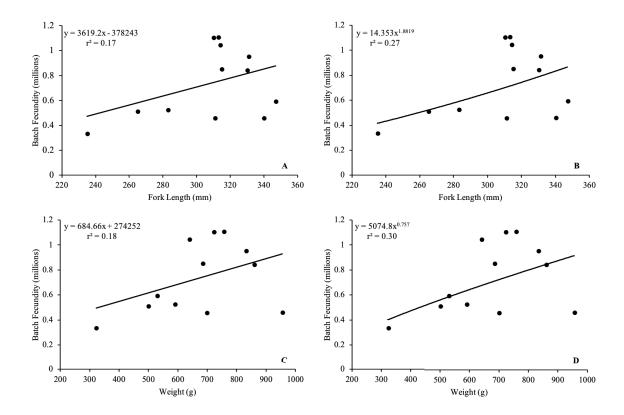


Figure 11. Mean batch fecundity (1 x 10^6 oocytes) as a function of A) fork length (mm) linear fit and B) fork length (mm) power fit. C) Weight (g) linear fit and D) weight (g) power fit for gray triggerfish collected from three artificial reefs in the northwest Gulf of Mexico, n = 12.

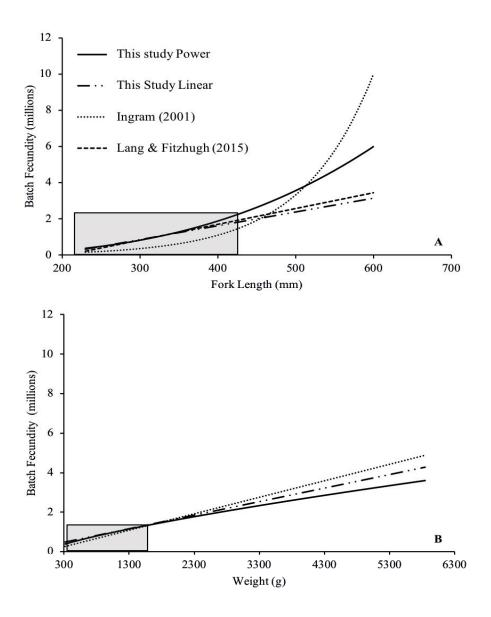


Figure 12. Batch fecundity (1 x 10^6 oocytes) from three studies of gray triggerfish in the Gulf of Mexico, A) as a function of fork length (mm), gray box represents observed size range from this study; B) as a function of weight (g), gray box represents observed weight range from this study. For batch fecundity equations see Table 8.

BIOGRAPHICAL SKETCH

Adam M Lee was raised in the historic seaport town of Newburyport Massachusetts by

his loving parents Michael Lee and Pamela Procter Lee alongside his twin sister Courtney. He

spent his formative years absorbed in the areas rich maritime environments and developed a love

of the ocean and coastal habitats. He left the area after high school to pursue a B.S. in Marine

Science and Chemistry at Eckerd College in St Petersburg, Florida.

His undergraduate career fostered an interest in reproductive physiology and ecology

which he applied during his time as an andrology and histology technician in a series of human

infertility clinics. Human reproductive medicine provided invaluable experiences but was not his

ultimate destination.

The University of Texas Rio Grande Valley's School of Earth, Environmental, and

Marine Sciences provided a unique opportunity to investigate his two great interests in the heart

of south Texas.

Under the supervision of Texas Parks and Wildlife Artificial Reef Program and Dr.

Carlos Cintra-Buenrostro he investigated reef fish life history while improving his Spanish and

finding lifelong companions. He completed his Master's of Science in May 2019.

Email: adam.m.lee1211@gmail.com

57