Preliminary Evaluation of available length-frequency information in the US Caribbean Trip Interview Program (TIP) data

Matthew D Campbell, Todd Gedamke, Walter Ingram

SEDAR 26-DW-04

Date Submitted: 18 May 2011



Preliminary Evaluation of available length-frequency information in the US Caribbean Trip Interview Program (TIP) data

Matthew D Campbell¹, Todd Gedamke², Walter Ingram¹

¹National Marine Fisheries Service Southeast Fisheries Science Center 3209 Frederic Street Pascagoula, MS 39567

²National Marine Fisheries Service Southeast Fisheries Science Center 75 Virginia Beach Drive Miami, FL 33149

SEDAR-26-DW-04

Sustainable Fisheries Division Contribution: SFD-2011-012

Table of Contents

Introduction	2
Parrotfish Overview	4
Silk and Queen Snapper Overview	5
Summary of Observations	e
Parrotfish	6
Parrotfish species total observations by island for the years 1983-2011	6
Silk and Queen Snapper	6
Snapper species total observations by island for the years 1983-2011	6
SILK SNAPPER	7
Number of observations of silk snapper by general gear type and island for the years 1983-2011.	7
Puerto Rico- Silk Snapper	8
Silk snapper number of sampled fish by specific gear type from Puerto Rico, 1983-2011	8
Silk snapper mean lengths and sample sizes from Puerto Rico, 1983-2011.	8
Silk snapper length frequency histograms from Puerto Rico, in five year bins from 1983-2011	9
St. Croix— Silk Snapper	12
Silk snapper number of sampled fish by specific gear type from St. Croix, 1983-2011	12
Silk snapper mean lengths and sample sizes from St. Croix, 1983-2011	12
Silk snapper length frequency histograms from St. Croix, in five year bins from 1983-2011	13
St Thomas/St. John – Silk Snapper	16
Silk snapper number of sampled fish by specific gear type from St. Thomas – St. John, 1983-20	11.16
Silk snapper mean lengths and sample sizes from St. Thomas – St. John, 1983-2011	16
Silk snapper length frequency histograms from St. Thomas – St. John, in five year bins from 19 2011.	
QUEEN SNAPPER	20
Number of observations of queen snapper by general gear type and island for the years 1983-20	
Puerto Rico-Queen Snapper	21
Queen snapper number of sampled fish by specific gear type from Puerto Rico, 1983-2011	21
Queen snapper mean lengths and sample sizes from Puerto Rico, 1983-2011	21
Queen snapper length frequency histograms from Puerto Rico, by five year bins from 1983-20	11. 22
St. Croix - Queen Snapper	25
Queen snapper number of sampled fish by specific gear type from St. Croix, 1983-2011	
Queen snapper mean lengths and sample sizes from St. Croix, 1983-2011	25

C	Queen snapper length frequency histograms from St. Croix, in five year bins from 1983-2011	26
Parro	tfish - Summary by Species	29
Rec	dtail Parrotfish	29
N	Number of observations of redtail parrotfish by gear type and island for the years 1983-2011	29
R	Redtail Parrotfish - Puerto Rico	30
R	Redtail Parrotfish – St. Croix	34
R	Redtail Parrotfish – St. Thomas/St. John	38
Sto	plight Parrotfish	42
N	Number of observations of stoplight parrotfish by gear type and island for the years 1983-2011.	42
S	Stoplight Parrotfish – Puerto Rico	43
S	Stoplight Parrotfish – St. Croix	46
S	Stoplight Parrotfish – St. Thomas/St. John	49
Rec	dband Parrotfish	52
N	Number of observations of redband parrotfish by gear type and island for the years 1983-2011.	52
R	Redband Parrotfish – Puerto Rico	53
R	Redband Parrotfish – St. Croix	56
R	Redband Parrotfish – St. Thomas/St. John	59
P	Princess Parrotfish	62
P	Princess Parrotfish – Puerto Rico	63
P	Princess Parrotfish – St. Croix	66
P	Princess Parrotfish – St. Thomas/St. John	68
Rec	dfin Parrotfish	69
N	Number of observations of redfin parrotfish by gear type and island for the years 1983-2011	69
R	Redfin Parrotfish – Puerto Rico	69
P	Princess Parrotfish – St. Croix	70
R	Redfin Parrotfish – St. Thomas/St. John	72

Introduction

Our approach for the SEDAR 26 data workshop was to summarize the available length frequency data from the Trip Interview Program (TIP) in tabular and visual formats. The intent is to present to the working group and reach decisions regarding the inclusion or exclusion of data prior to analyses. It should be noted that data auditing was done coarsely for this exercise and values should be taken as preliminary.

Some biostatistical data are available beginning in 1979 in the USVI when sporadic records, primarily on lobster, started to be recorded in St. Thomas and St. John. In 1983 the TIP program was established and interviews appear to have been performed regularly on St. Croix with a relatively high number of records. In the mid-1990's the number of record became variable in both St. Croix and St. Thomas/St. John. In Puerto Rico, data are also available starting in 1983 and have been performed relatively regularly. For each interview, basic information on catch and effort is collected in addition to some biological information from a sub-sample of the catch.

Potentially, the most valuable information from this data set will be the length frequencies that were collected. As such, and due to differences in catchability, data were excluded that could not be attributed to a single gear type or were suspect due to the relationship between length and recorded weight. Note that the bubble plots of mean lengths (and sample sizes) include all individuals of a single species regardless of gear type. No data are presented in summary plots that includes less than 3 trips to protect confidentiality. Discussions with fishers at the DW will allow the appropriate gear groupings to be developed and all data will be included in the analyses.

Parrotfish Overview

Although redtail parrotfish is the only species listed for this SEDAR 26 data evaluation workshop, SEFSC scientists have developed multi-species models particularly for use in datapoor situations so data from a number of parrotfish species are presented

Between 1983 and 2011, the TIP data set has 98,829 records for 9 species of parrotfish and one aggregated parrotfish category. Due to either being landed on multiple-gear trips or not meeting length-weight criteria (outliers) another 24,954 parrotfish records were removed from the analysis. Parrotfish observations from the USVI and Puerto Rico were dominated by redtail parrotfish (44%), stoplight parrotfish (37%), redband parrotfish (7.5%), and princess parrotfish (4.1%). The bulk of the parrotfish landings were from St. Croix (65%), followed by Puerto Rico (31%), and St Thomas/ St. John (3.5%). Dominance of parrotfish varied by island sampled, but in general followed the overall trend in which observations were primarily redtail and stoplight parrotfish. Of the four dominant species of parrotfish the vast majority of the individuals were captured using either a type of gill net or pots and traps.

Rainbow, blue and striped parrotfish have so little data that further evaluation is not feasible.

Silk and Queen Snapper Overview

Between 1983 and 2011, the TIP data set has 35,095 records of silk and queen snapper. Due to either being landed on multiple-gear trip or not meeting length-weight criteria (outliers) another 3,497 snapper records were removed from the analysis. Observations of these snapper species from the USVI and Puerto Rico was dominated by silk snapper (74%) and followed by queen snapper (26%). Silk snapper was the most commonly encountered species in St. Thomas – St. John (2%). In St. Croix queen snapper comprised just over half (54%) of these two measured species.

Summary of Observations

Parrotfish

Parrotfish species total observations by island for the years 1983-2011.

	All	Puerto Rico	St Croix	St Thomas/St John
Redtail parrotfish	44184 (44%)	12105 (39%)	30411 (47%)	1599 (45%)
Stoplight parrotfish	36664 (37%)	14554 (46%)	20702 (32%)	1391(39%)
Redband parrotfish	7477 (7.5%)	845 (2.7%)	6406 (10%)	226 (6.4%)
Princess parrotfish	4054 (4.1%)	1275 (4.1%)	2680 (4.1%)	96 (2.7%)
Parrotfish spp	2728 (2.7%)	838 (2.7%)	1819 (2.8%)	71 (2%)
Redfin parrotfish	1804 (1.8 %)	174 (<1%)	1544 (2.4%)	86 (2%)
Queen parrotfish	1746 (1.7%)	1073 (3.4%)	659 (1%)	12 (<1%)
Rainbow parrotfish	77 (<1%)	61 (1.9%)	1 (<1%)	15 (<1%)
Blue parrotfish	72 (<1%)	58 (1.8%)	0	14 (<1%)
Striped parrotfish	23 (<1%)	0	19 (<1%)	4 (<1%)

^{*} percent of column total shown in parentheses

Silk and Queen Snapper

Snapper species total observations by island for the years 1983-2011.

	All	Puerto Rico	St Croix	St. Thomas / St John
SILK SNAPPER	25980 (74%)	22052 (82%)	3216 (44%)	674 (78%)
QUEEN SNAPPER	9115 (26%)	4776 (18%)	4146 (56%)	193 (22%)

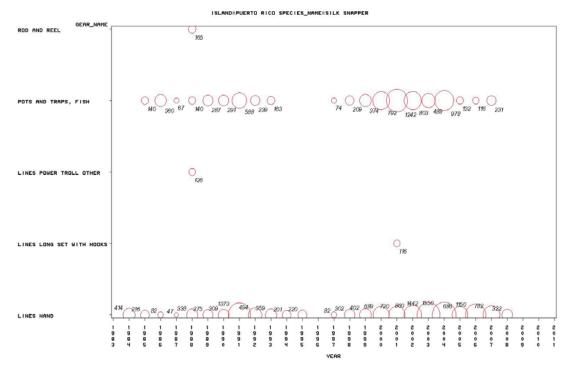
^{*} percent of column total shown in parentheses

SILK SNAPPER

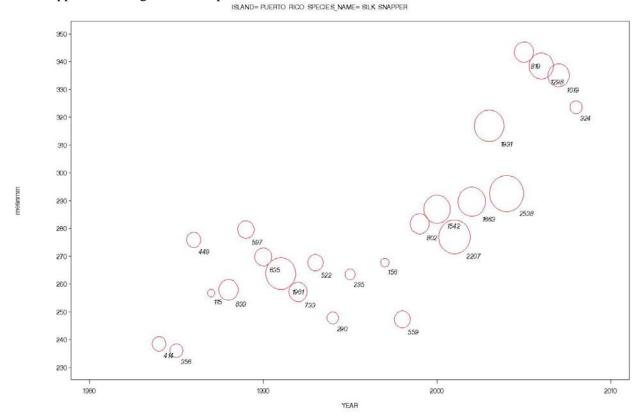
Number of observations of silk snapper by general gear type and island for the years 1983-2011.

Silk Snapper			
PUERTO RICO	HAND LINE	13360	
PUERTO RICO	POTS AND TRAP	7956	
PUERTO RICO	HOOK AND LINE	351	
PUERTO RICO	LONG LINES	275	
PUERTO RICO	GILL NETS	54	
PUERTO RICO	HAUL SEINES	52	
PUERTO RICO	BY HAND	4	
ST CROIX	HAND LINE	1872	
ST CROIX	LONG LINES	679	
ST CROIX	HOOK AND LINE	510	
ST CROIX	POTS AND TRAP	153	
ST CROIX	NOT CODED	2	
ST THOMAS/ST JOHN	POTS AND TRAP	263	
ST THOMAS/ST JOHN	HOOK AND LINE	186	
ST THOMAS/ST JOHN	HAND LINE	163	
ST THOMAS/ST JOHN	LONG LINES	33	
ST THOMAS/ST JOHN	PURSE SEINES	17	
ST THOMAS/ST JOHN	DIP NETS AND	9	
ST THOMAS/ST JOHN	SPEARS AND GI	3	

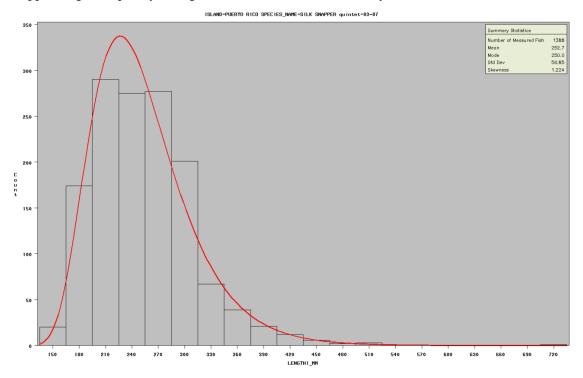
<u>Puerto Rico– Silk Snapper</u>
Silk snapper number of sampled fish by specific gear type from Puerto Rico, 1983-2011.

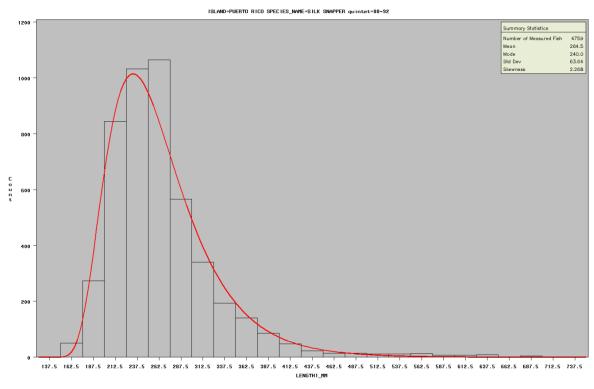


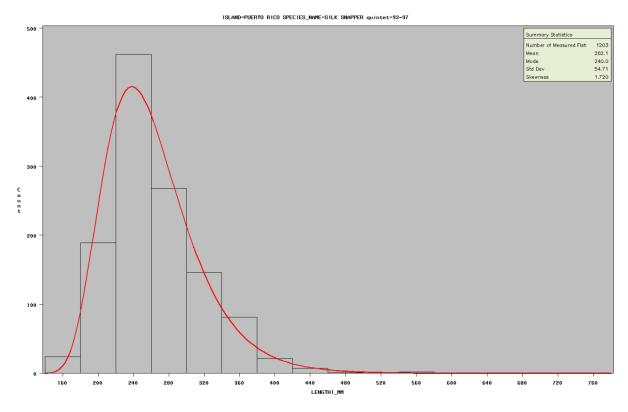
Silk snapper mean lengths and sample sizes from Puerto Rico, 1983-2011.

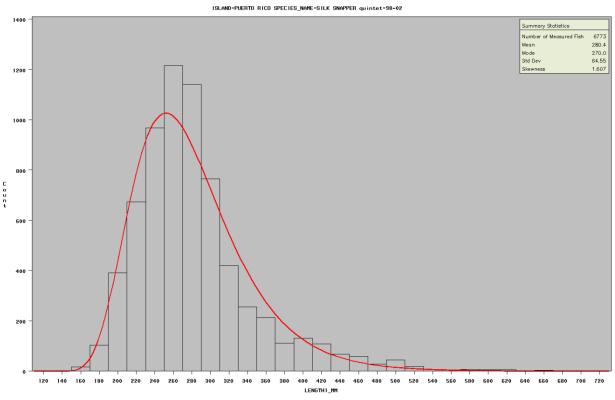


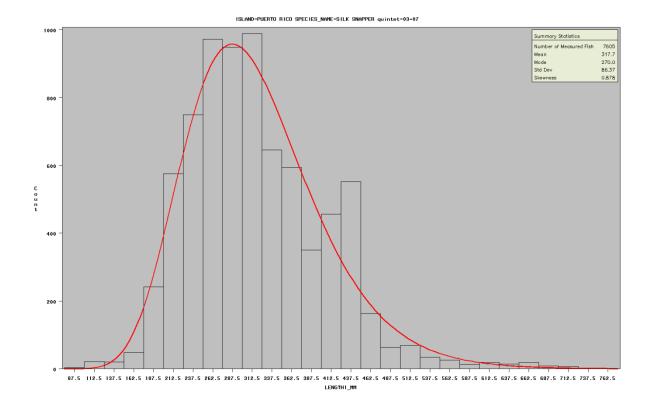
Silk snapper length frequency histograms from Puerto Rico, in five year bins from 1983-2011.

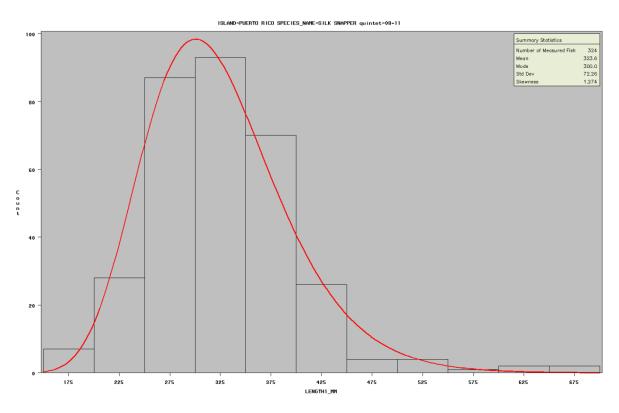




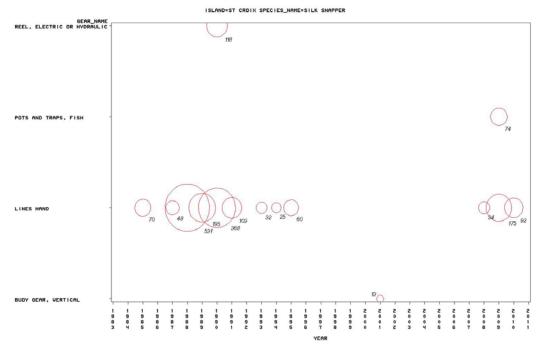




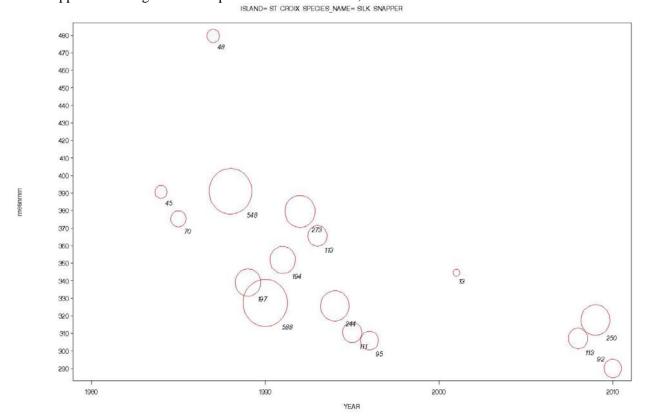




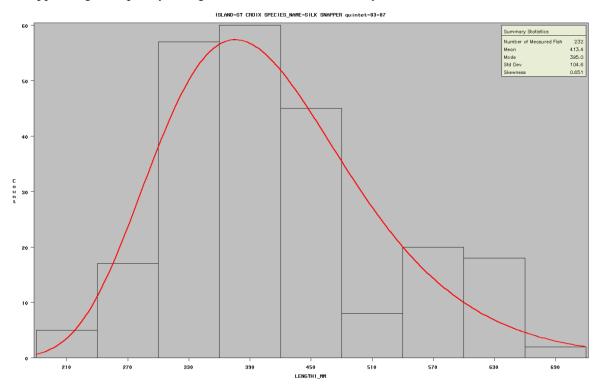
St. Croix – Silk Snapper
Silk snapper number of sampled fish by specific gear type from St. Croix, 1983-2011.

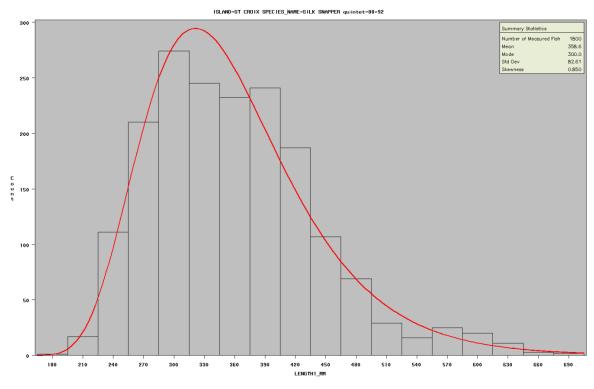


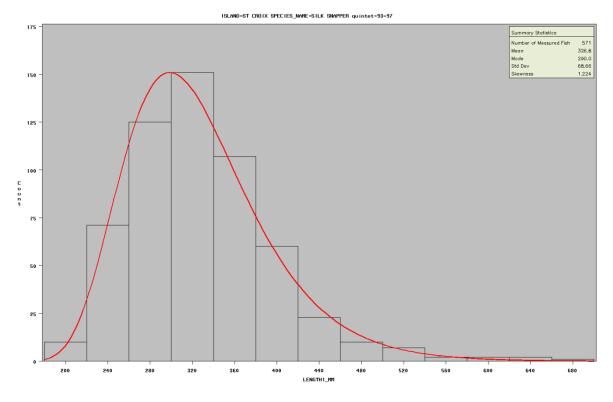
Silk snapper mean lengths and sample sizes from St. Croix, 1983-2011.

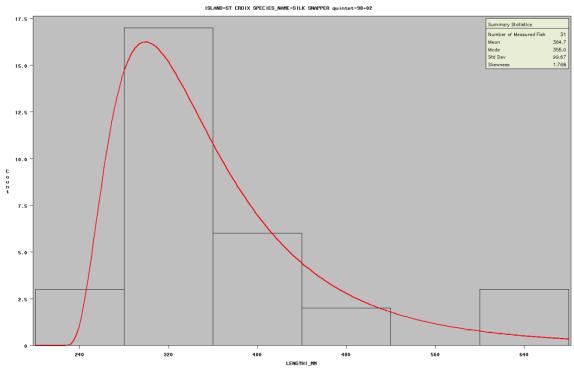


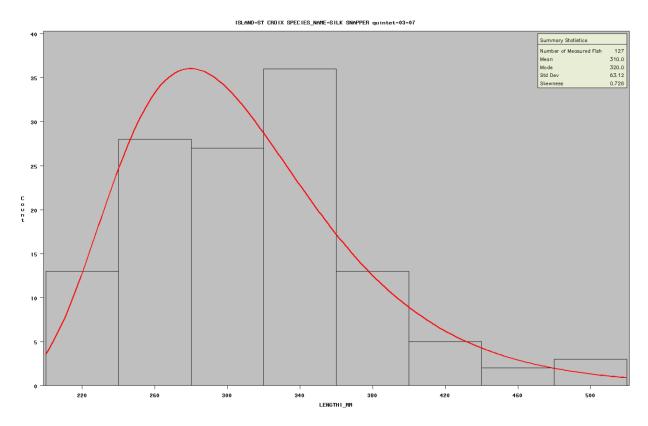
Silk snapper length frequency histograms from St. Croix, in five year bins from 1983-2011.

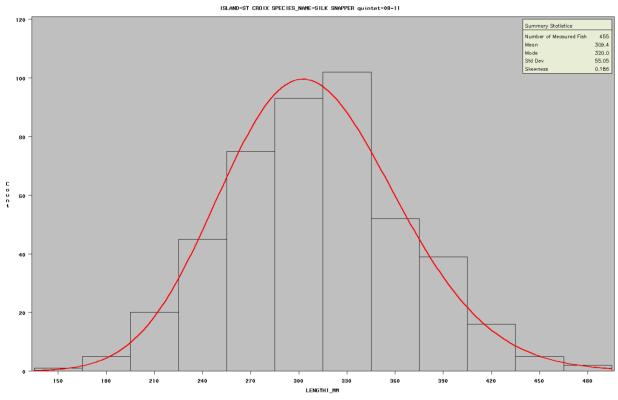




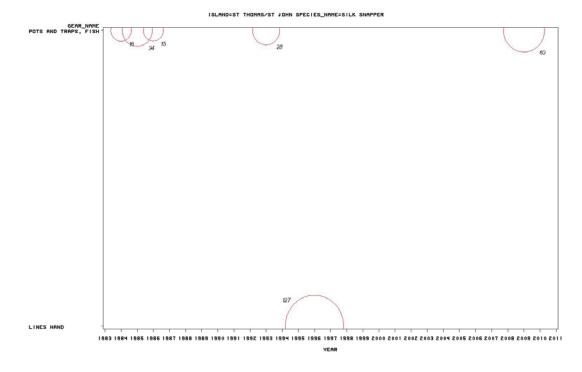




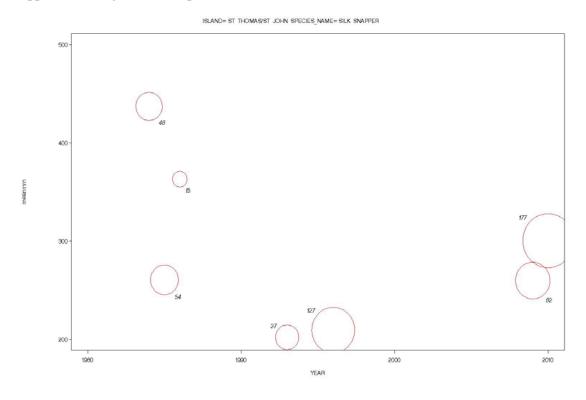




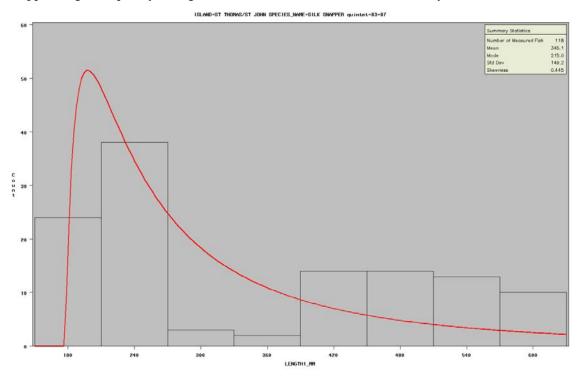
<u>St Thomas/St. John – Silk Snapper</u> Silk snapper number of sampled fish by specific gear type from St. Thomas – St. John, 1983-2011.

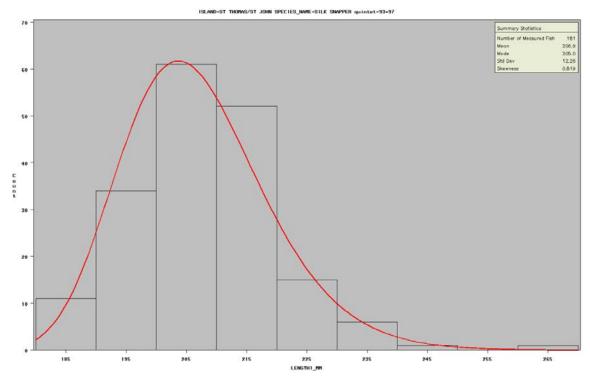


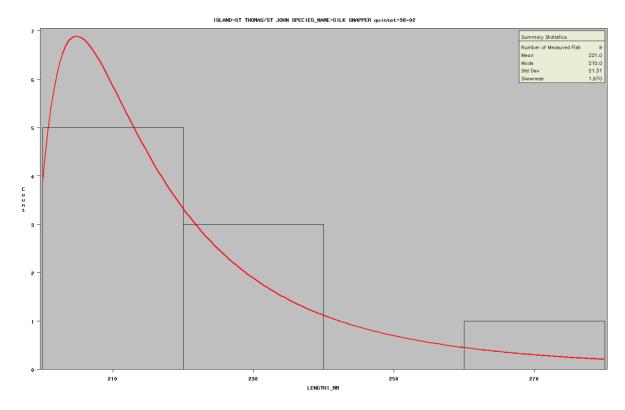
Silk snapper mean lengths and sample sizes from St. Thomas – St. John, 1983-2011.

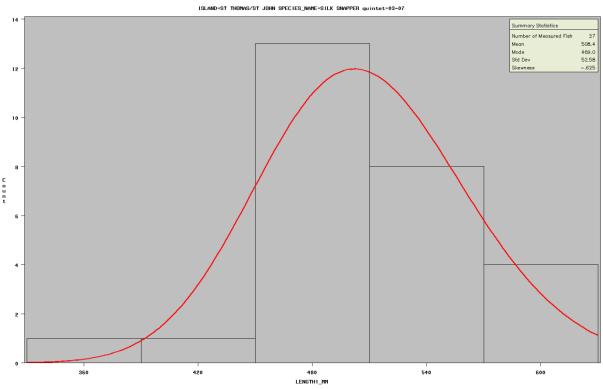


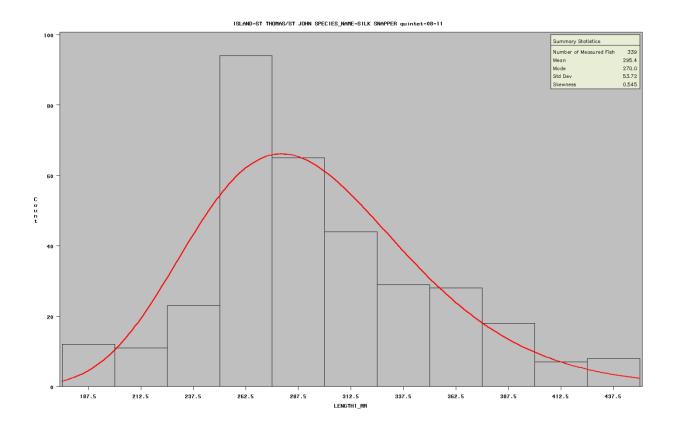
Silk snapper length frequency histograms from St. Thomas – St. John, in five year bins from 1983-2011.









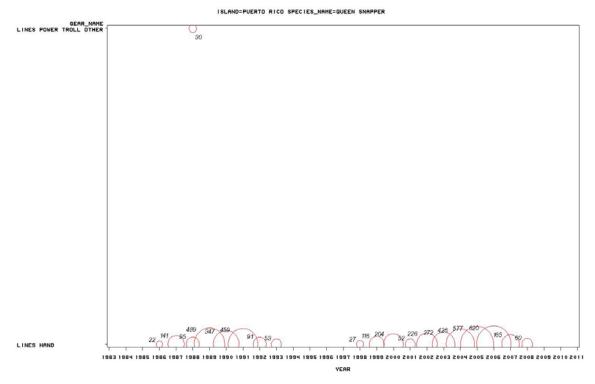


QUEEN SNAPPERNumber of observations of queen snapper by general gear type and island for the years 1983-2011.

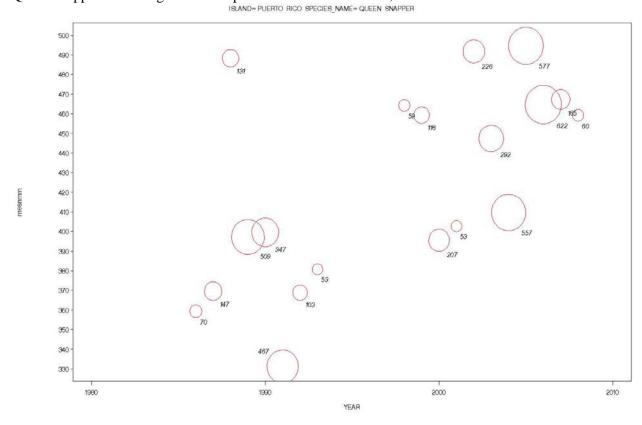
Queen Snapper			
PUERTO RICO	HAND LINE	4456	
PUERTO RICO	LONG LINES	164	
PUERTO RICO	GILL NETS	61	
PUERTO RICO	POTS AND TRAP	49	
PUERTO RICO	HOOK AND LINE	40	
PUERTO RICO	NOT CODED	6	
ST CROIX	HAND LINE	1876	
ST CROIX	LONG LINES	1153	
ST CROIX	HOOK AND LINE	1082	
ST CROIX	POTS AND TRAP	32	
ST CROIX	GILL NETS	2	
ST CROIX	FIXED NETS	1_	
ST THOMAS/ST JOHN	LONG LINES	130	
ST THOMAS/ST JOHN	HOOK AND LINE	34	
ST THOMAS/ST JOHN	SPEARS AND GI	16	
ST THOMAS/ST JOHN	DIP NETS AND	7	
ST THOMAS/ST JOHN	POTS AND TRAP	6	

Puerto Rico-Queen Snapper

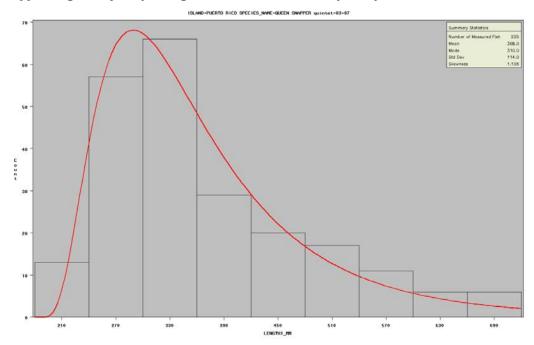
Queen snapper number of sampled fish by specific gear type from Puerto Rico, 1983-2011.

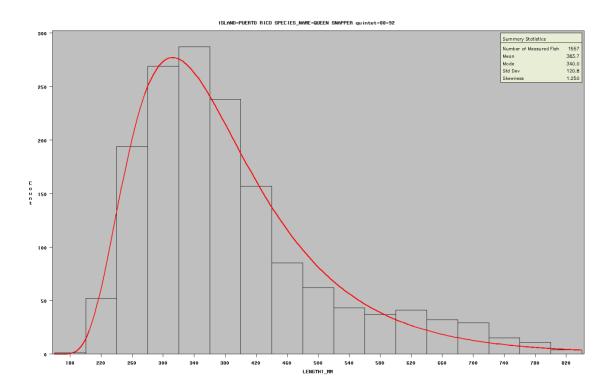


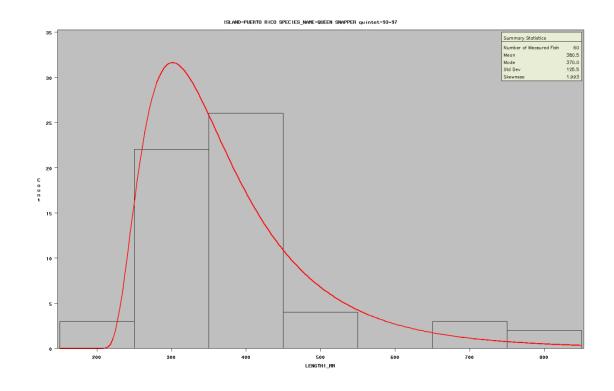
Queen snapper mean lengths and sample sizes from Puerto Rico, 1983-2011.

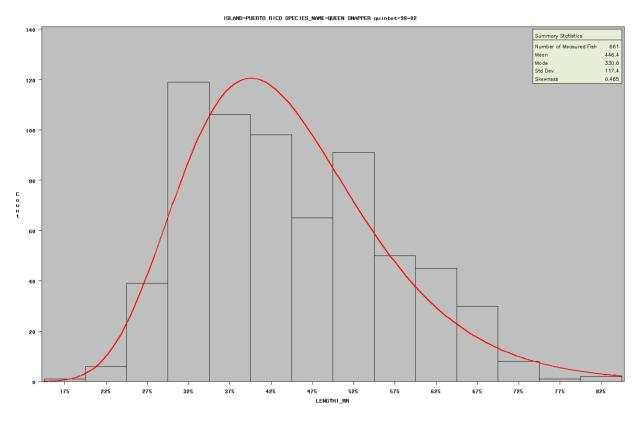


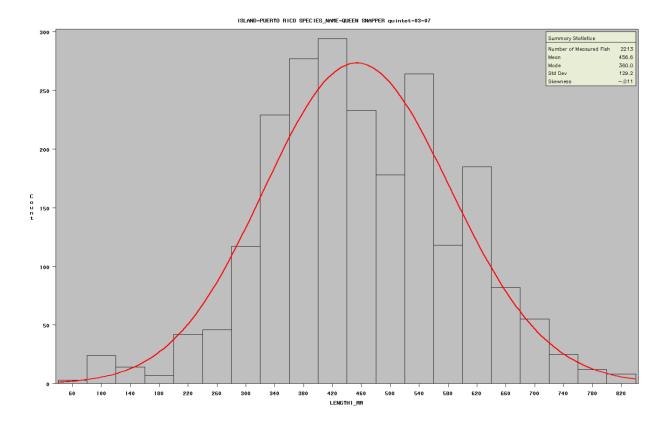
Queen snapper length frequency histograms from Puerto Rico, by five year bins from 1983-2011.

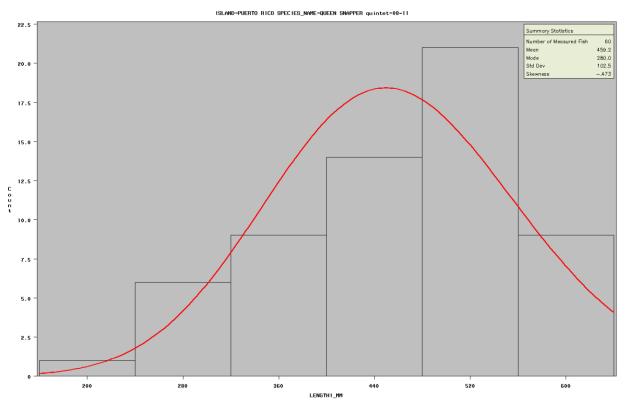






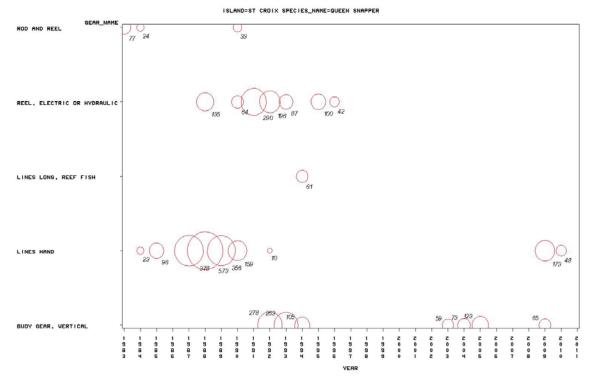




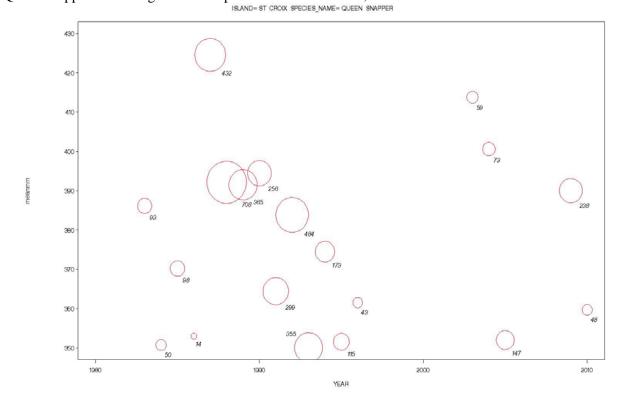


St. Croix - Queen Snapper

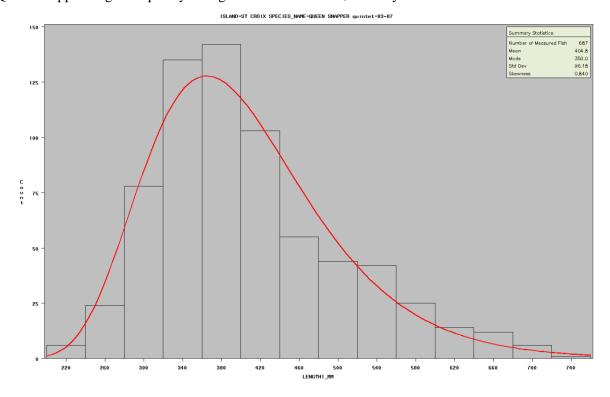
Queen snapper number of sampled fish by specific gear type from St. Croix, 1983-2011.

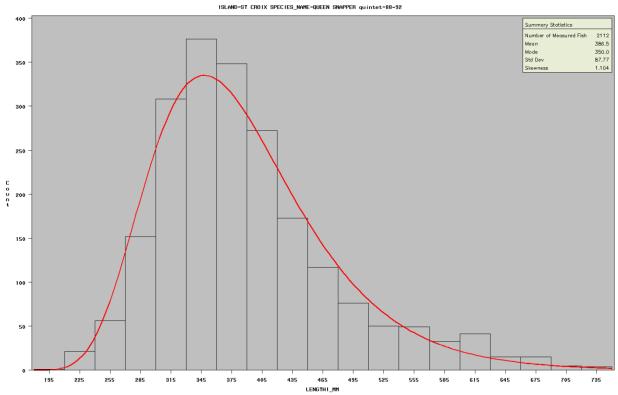


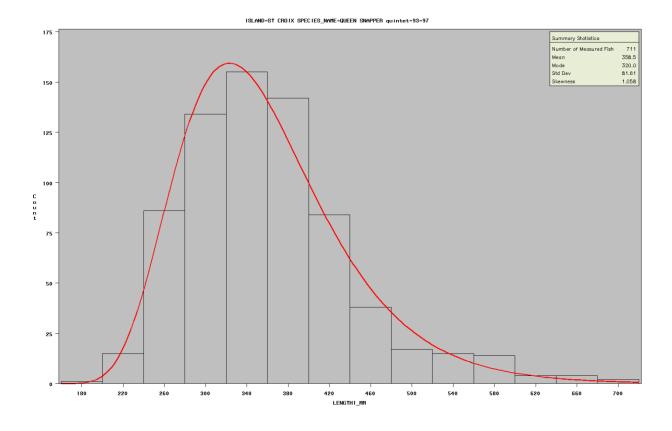
Queen snapper mean lengths and sample sizes from St. Croix, 1983-2011.

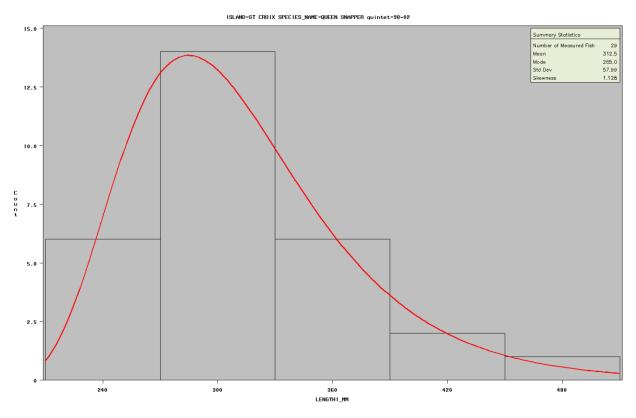


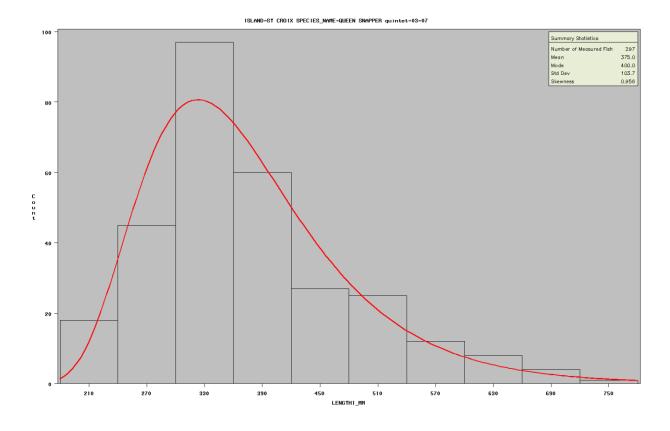
Queen snapper length frequency histograms from St. Croix, in five year bins from 1983-2011.

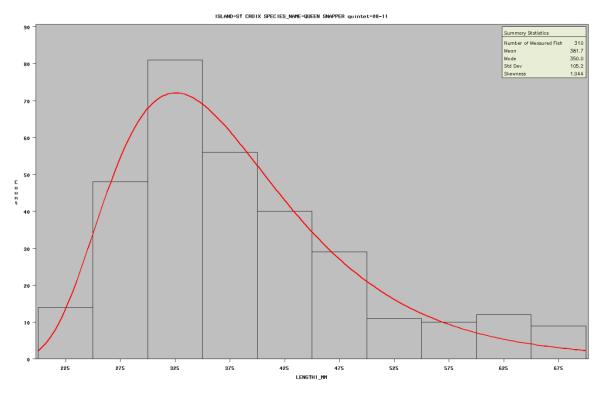












Parrotfish - Summary by Species

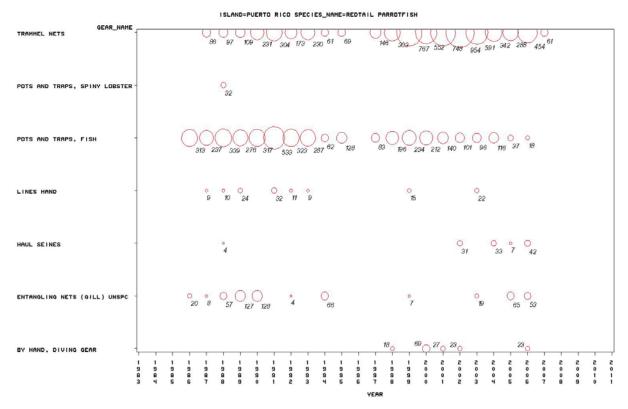
Redtail Parrotfish

Number of observations of redtail parrotfish by gear type and island for the years 1983-2011.

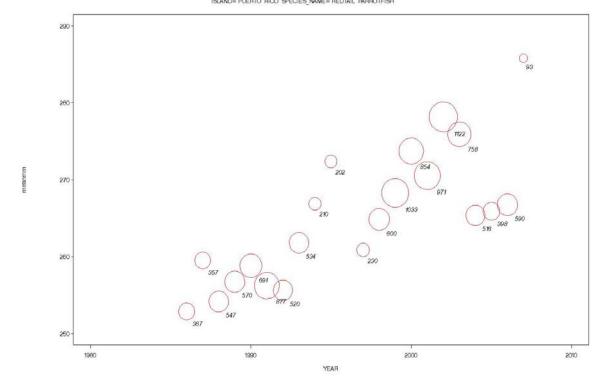
Redtail Parrotfish			
PUERTO RICO	GILL NETS	7242	
PUERTO RICO	POTS AND TRAP	4180	
PUERTO RICO	BY HAND	235	
PUERTO RICO	HAUL SEINES	210	
PUERTO RICO	HAND LINE	190	
PUERTO RICO		32	
PUERTO RICO	HOOK AND LINE	9	
PUERTO RICO	OTHER GEARS	5	
PUERTO RICO	SPEARS AND GI	11	
ST CROIX	POTS AND TRAP	23439	
ST CROIX	GILL NETS	5530	
ST CROIX	SPEARS AND GI	730	
ST CROIX	BY HAND	462	
ST CROIX	LONG LINES	222	
ST CROIX	HAND LINE	17	
ST THOMAS/ST JOHN	POTS AND TRAP	1565	
ST THOMAS/ST JOHN	HAUL SEINES	18	
ST THOMAS/ST JOHN		15	
ST THOMAS/ST JOHN	HAND LINE	1	

Redtail Parrotfish - Puerto Rico

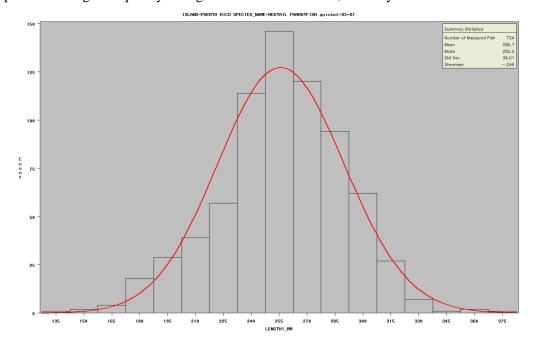
Redtail Parrotfish number of sampled fish by specific gear type from Puerto Rico, 1983-2011.

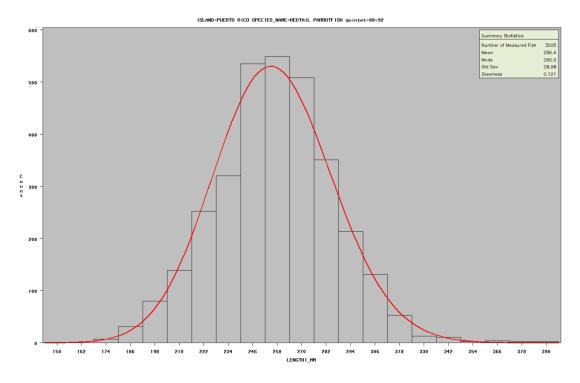


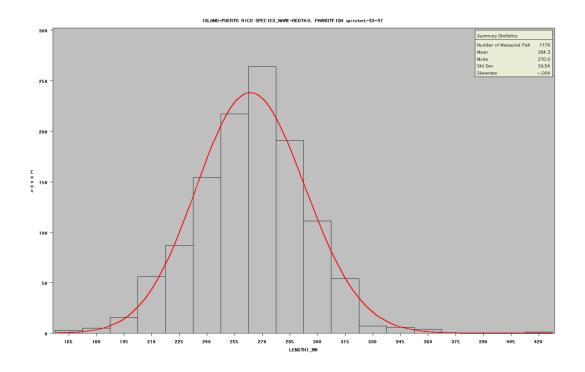
Redtail parrotfish mean lengths and sample sizes from Puerto Rico, 1983-2011.

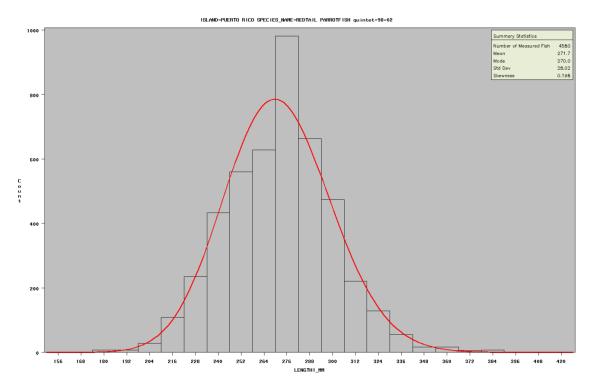


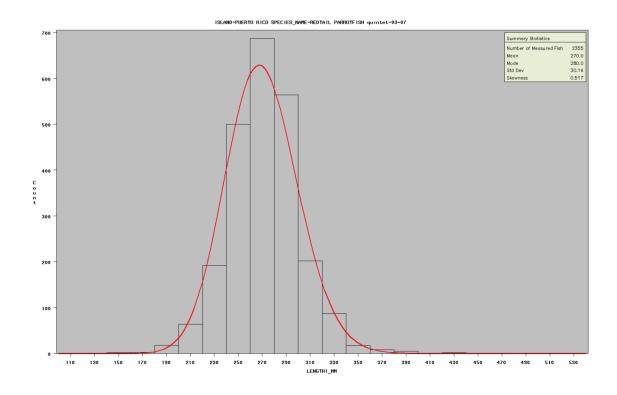
Redtail parrotfish length frequency histograms from Puerto Rico, in five year bins from 1983-2011.





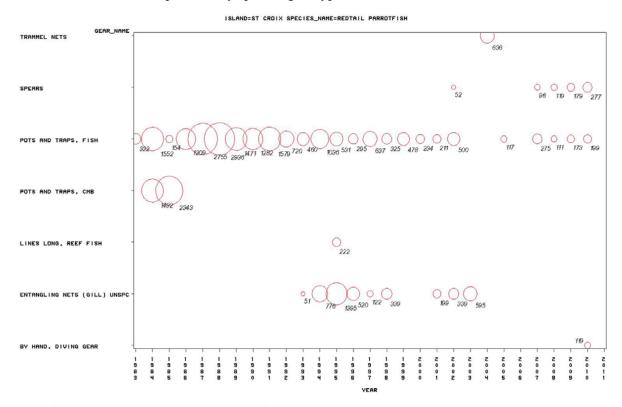




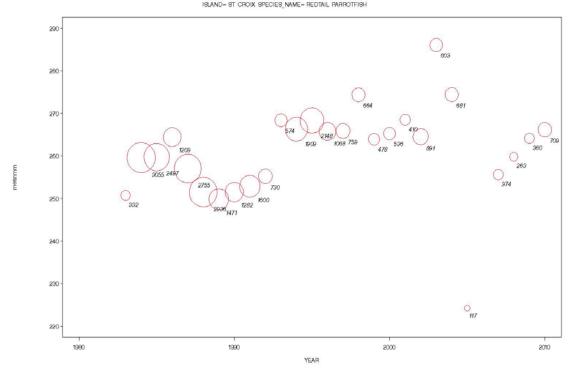


<u>Redtail Parrotfish - St. Croix</u>

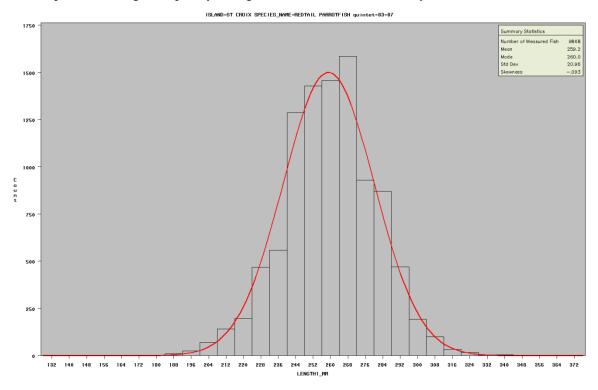
Redtail Parrotfish number of sampled fish by specific gear type from St. Croix, 1983-2011.

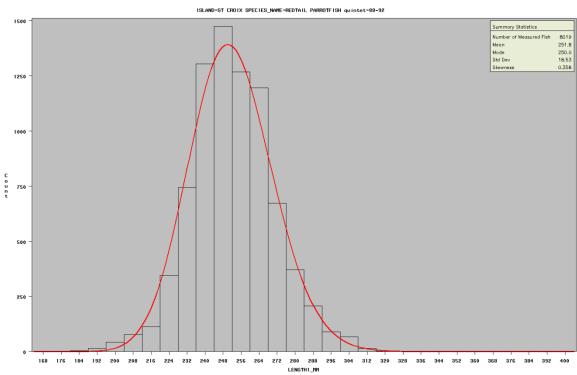


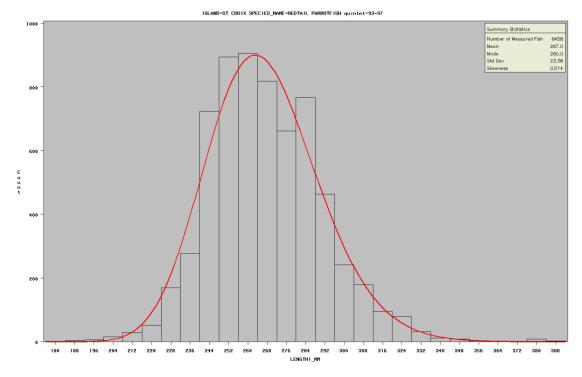
Redtail parrotfish mean lengths and sample sizes from St. Croix, 1983-2011. ISLAND- ST CROIX SPECIES_NAME- REDTAIL PARROTFISH

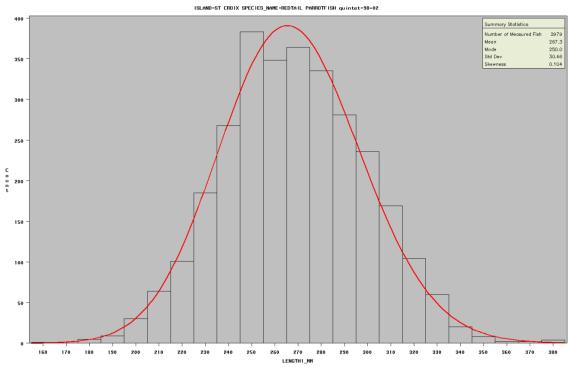


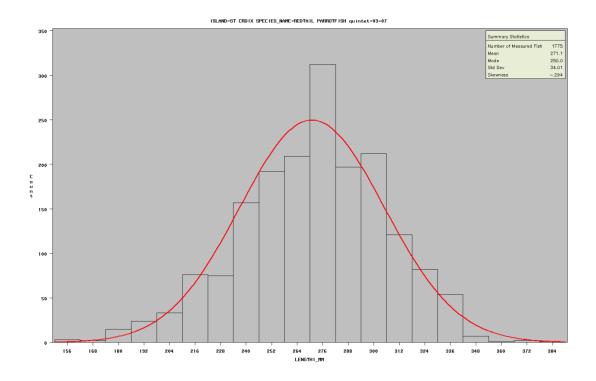
Redtail parrotfish length frequency histograms from St. Croix, in five year bins from 1983-2011.



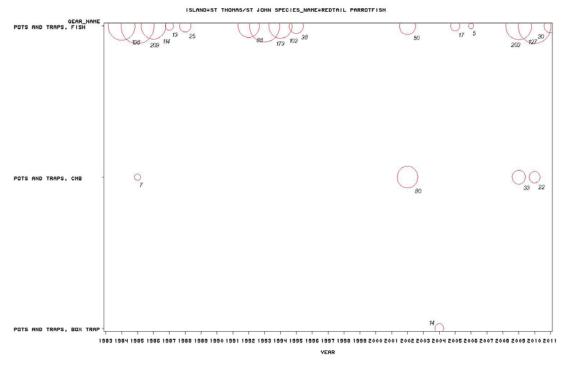




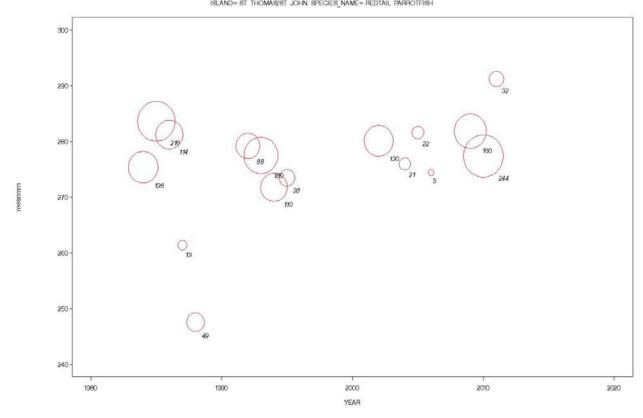




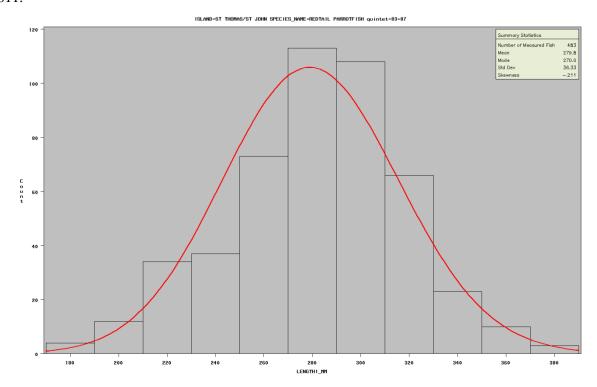
<u>Redtail Parrotfish – St. Thomas/St. John</u> Redtail Parrotfish number of sampled fish by specific gear type from St. Thomas/St. John, 1983-2011.

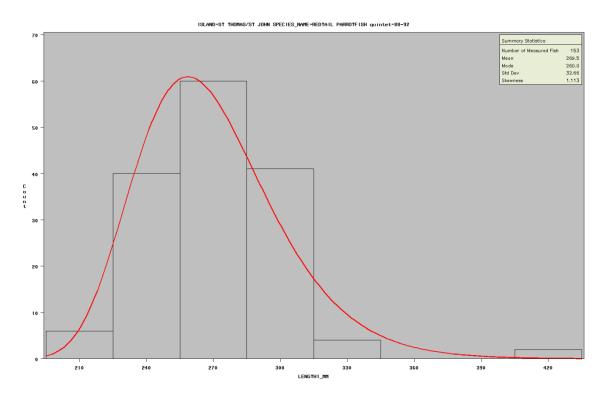


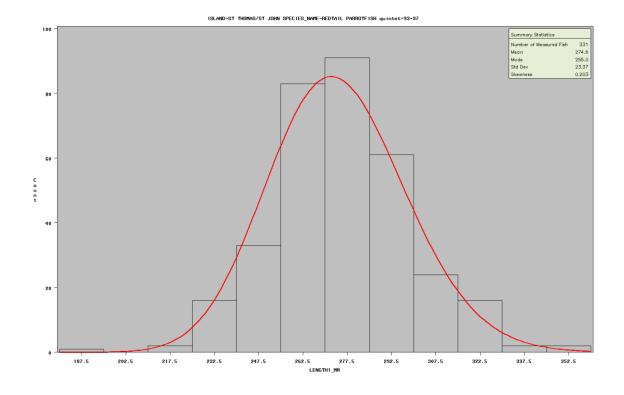
 $Redtail\ parrotfish\ mean\ lengths\ and\ sample\ sizes\ from\ St.\ Thomas-St.\ John,\ 1983-2011.$

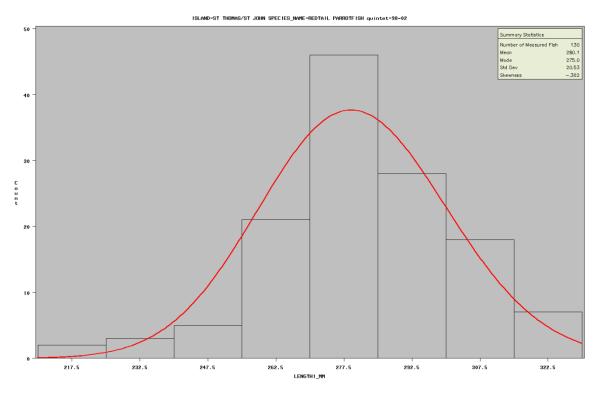


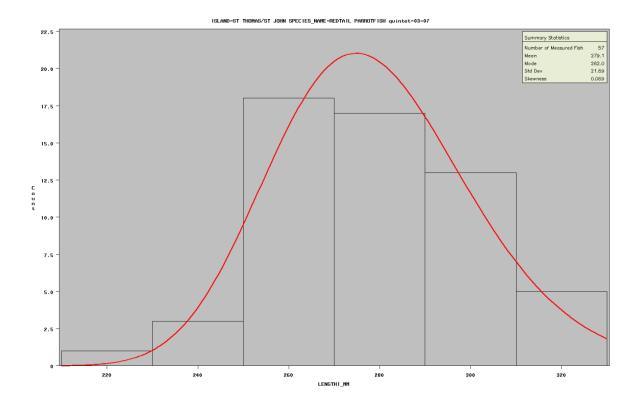
Redtail parrotfish length frequency histograms from St. Thomas/St. John, in five year bins from 1983-2011.











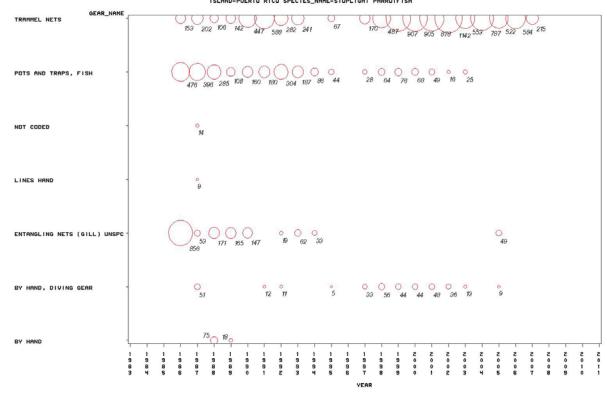
Stoplight Parrotfish

Number of observations of stoplight parrotfish by gear type and island for the years 1983-2011.

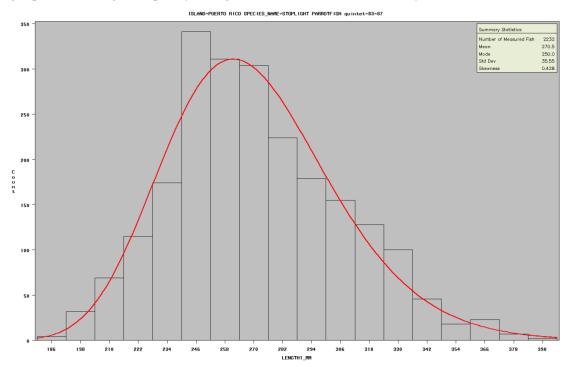
Stoplight Parrotfish				
PUERTO RICO	GILL NETS	11122		
PUERTO RICO	POTS AND TRAP	2614		
PUERTO RICO	BY HAND	560		
PUERTO RICO	HAND LINE	124		
PUERTO RICO	HAUL SEINES	68		
PUERTO RICO		25		
PUERTO RICO	HOOK AND LINE	25		
PUERTO RICO	NOT CODED	14		
PUERTO RICO	SPEARS AND GI	2		
ST CROIX	POTS AND TRAP	16974		
ST CROIX	GILL NETS	2307		
ST CROIX	SPEARS AND GI	1015		
ST CROIX	BY HAND	341		
ST CROIX	HAND LINE	51		
ST CROIX	LONG LINES	11		
ST CROIX	NOT CODED	3		
ST THOMAS/ST JOHN	POTS AND TRAP	1339		
ST THOMAS/ST JOHN	HAUL SEINES	33		
ST THOMAS/ST JOHN		12		
ST THOMAS/ST JOHN	HAND LINE	4		
ST THOMAS/ST JOHN	PURSE SEINES	2		
ST THOMAS/ST JOHN	HOOK AND LINE	1		

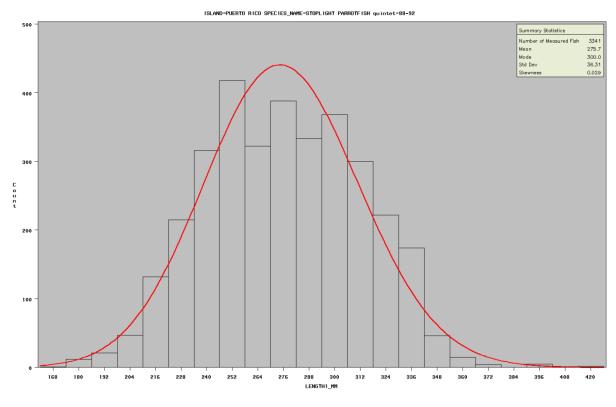
Stoplight Parrotfish - Puerto Rico

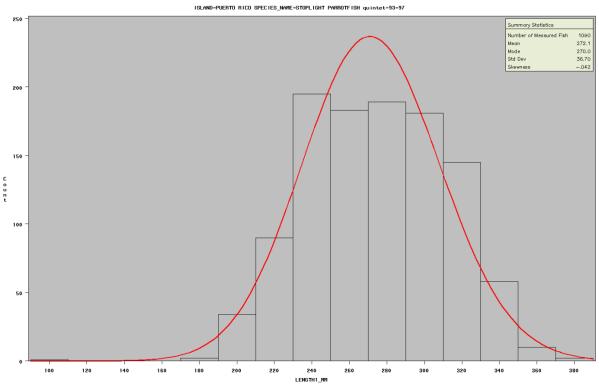
Stoplight Parrotfish number of sampled fish by specific gear type from Puerto Rico, 1983-2011.

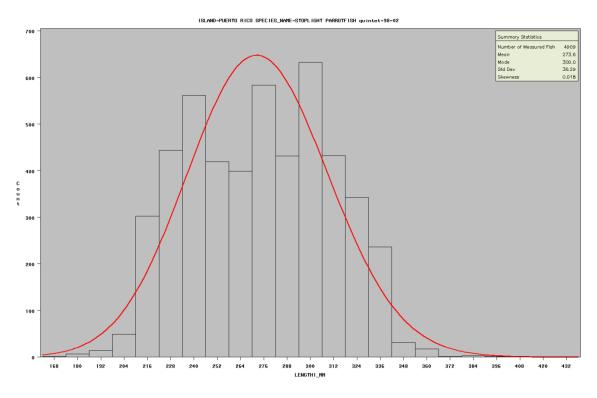


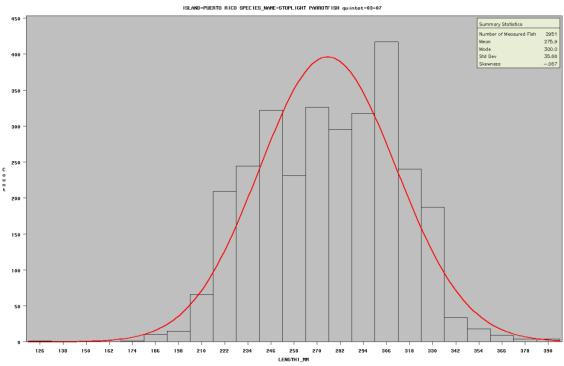
Stoplight parrotfish length frequency histograms from Puerto Rico, in five year bins from 1983-2011.







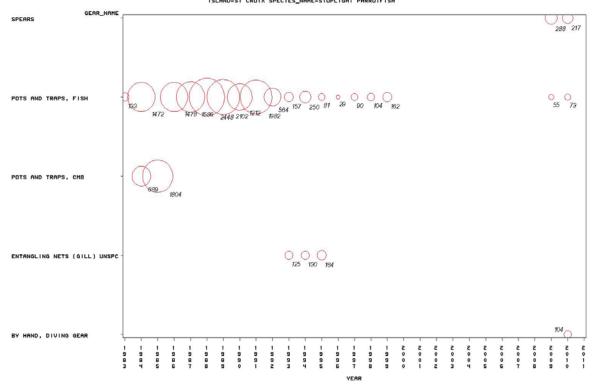




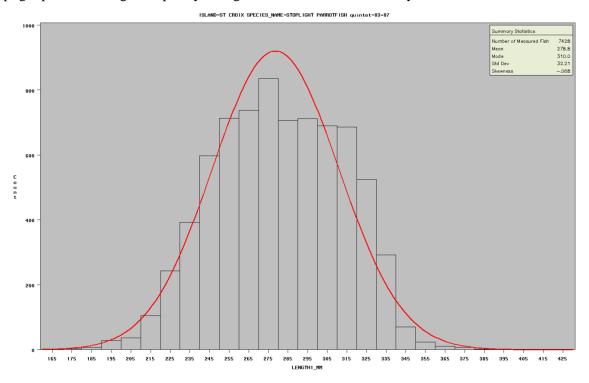
Stoplight Parrotfish – St. Croix

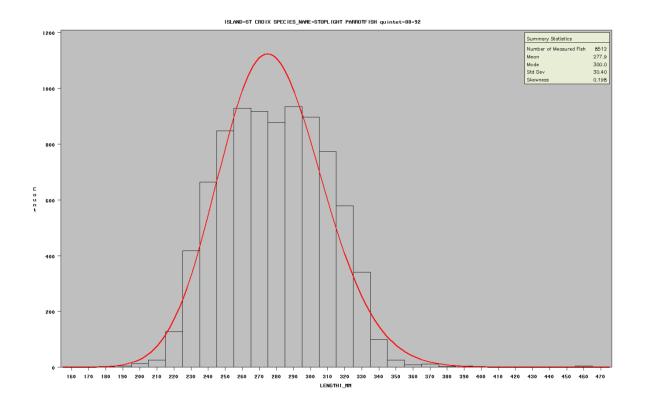
Stoplight Parrotfish number of sampled fish by specific gear type from St. Croix, 1983-2011.

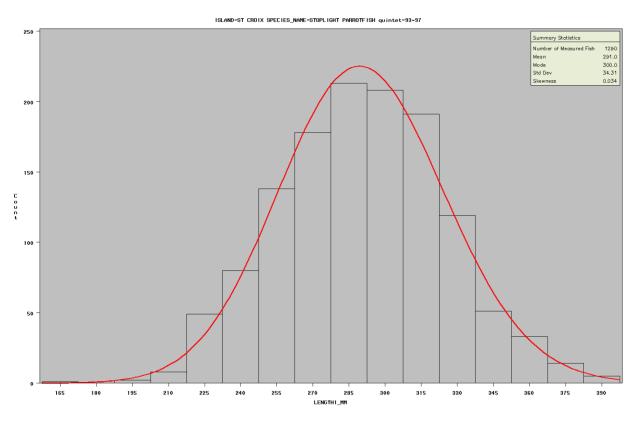
ISLAND=ST CROIX SPECIES_NAME=STOPLIGHT PARROTFISH

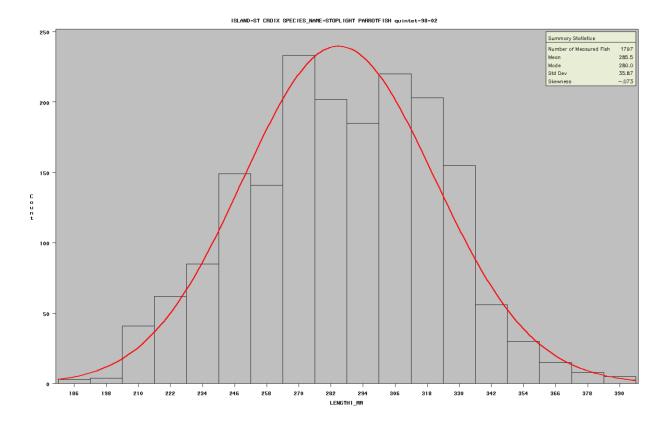


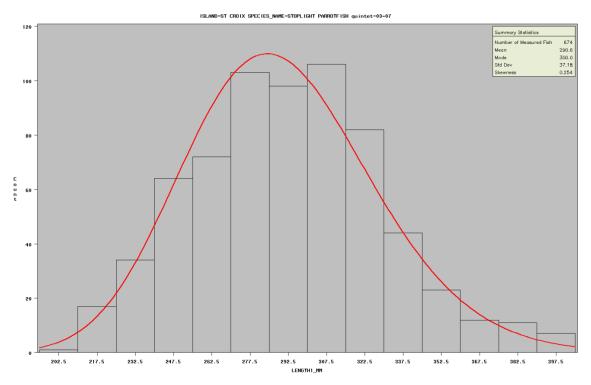
Stoplight parrotfish length frequency histograms from St. Croix, in five year bins from 1983-2011.





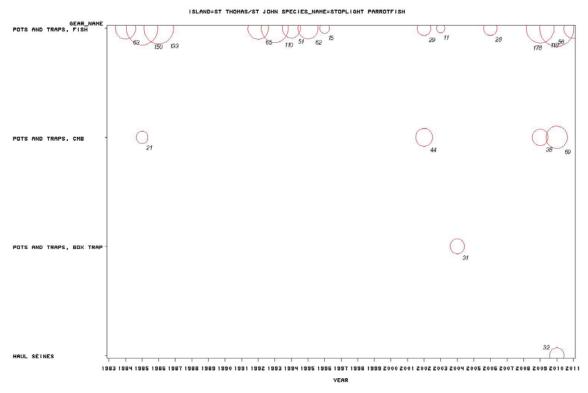




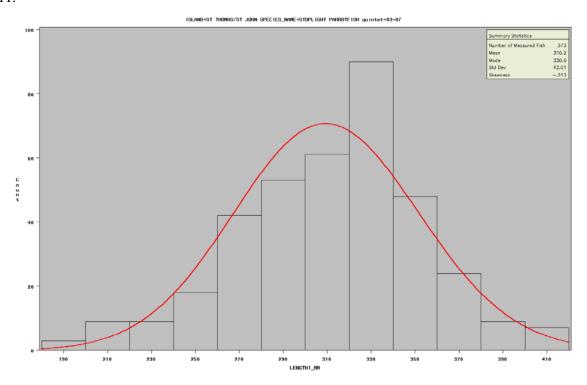


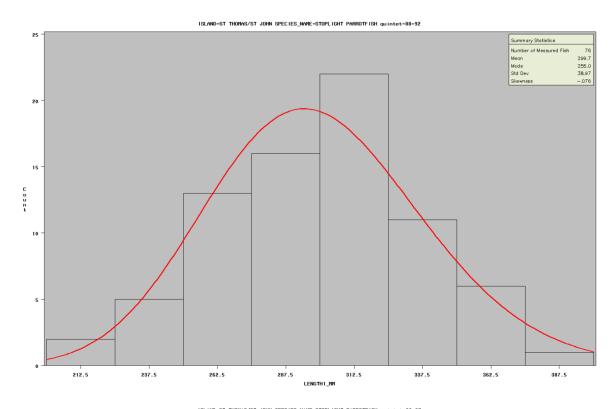
Stoplight Parrotfish - St. Thomas/St. John

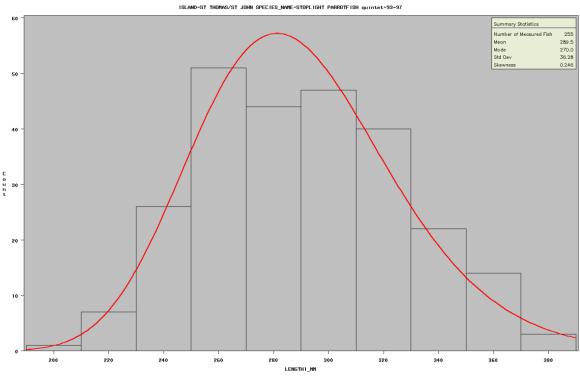
Stoplight Parrotfish number of sampled fish by specific gear type from St. Thomas/St. John, 1983-2011.

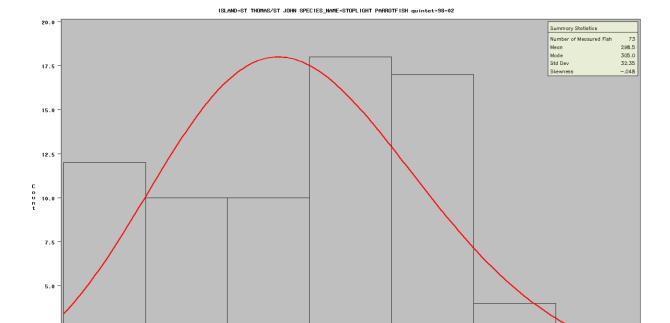


Stoplight parrotfish length frequency histograms from St. Thomas – St. John, in five year bins from 1983-2011.

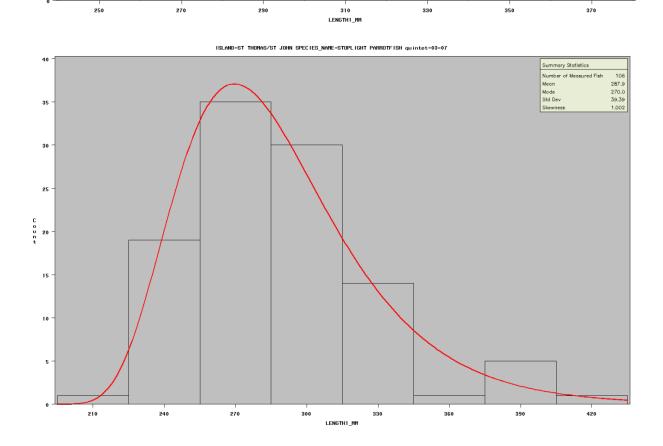








2.5



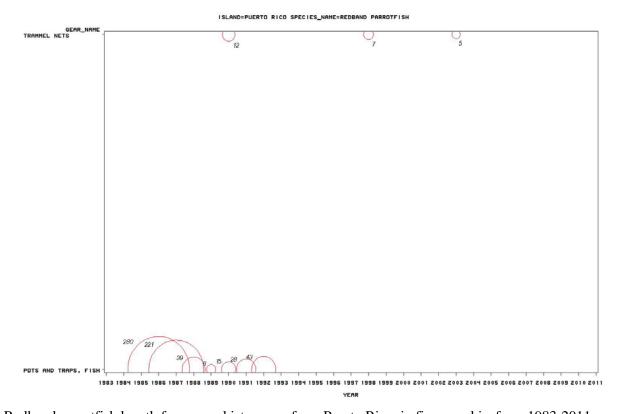
Redband Parrotfish

Number of observations of redband parrotfish by gear type and island for the years 1983-2011.

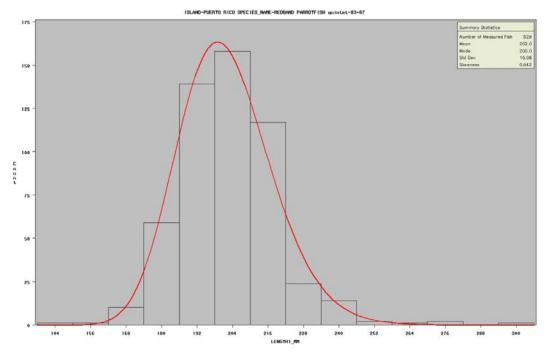
Redband Parrotfish				
PUERTO RICO	POTS AND TRAP	653		
PUERTO RICO	GILL NETS	179		
PUERTO RICO	HAND LINE	7		
PUERTO RICO	HAUL SEINES	6		
ST CROIX	POTS AND TRAP	5451		
ST CROIX	GILL NETS	686		
ST CROIX	BY HAND	177		
ST CROIX	SPEARS AND GI	92		
ST THOMAS/ST JOHN	POTS AND TRAP	200		
ST THOMAS/ST JOHN		26		

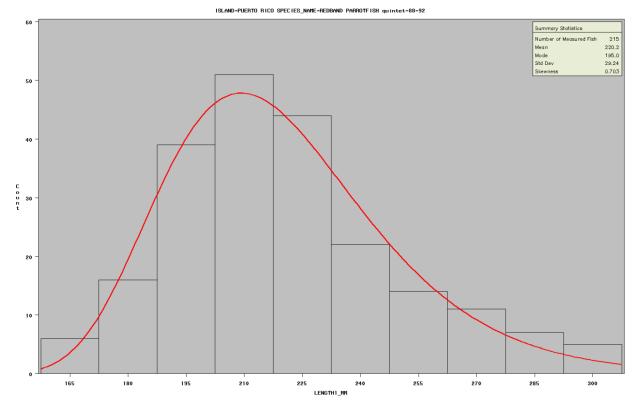
Redband Parrotfish - Puerto Rico

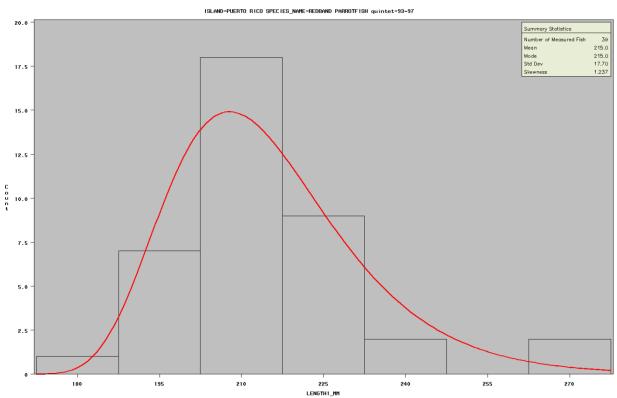
Redband Parrotfish number of sampled fish by specific gear type from Puerto Rico, 1983-2011.



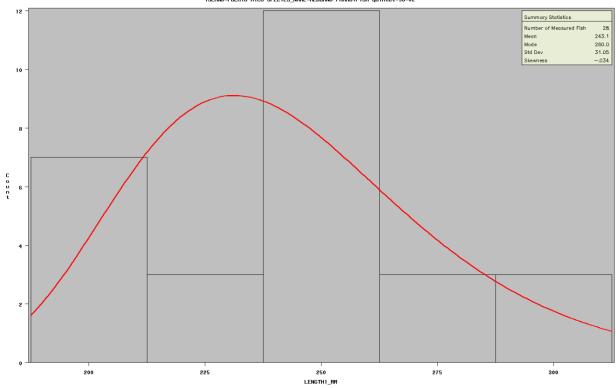
Redband parrotfish length frequency histograms from Puerto Rico, in five year binsfrom 1983-2011.

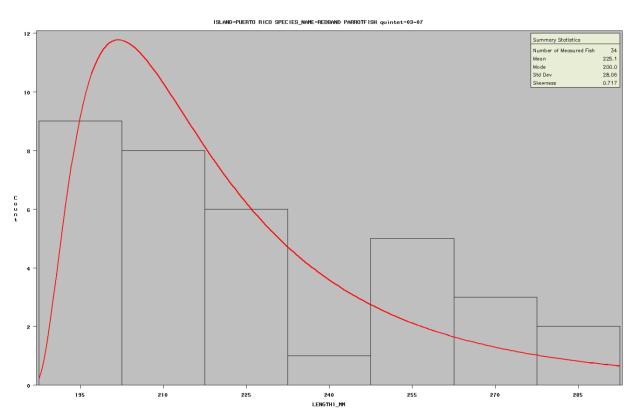






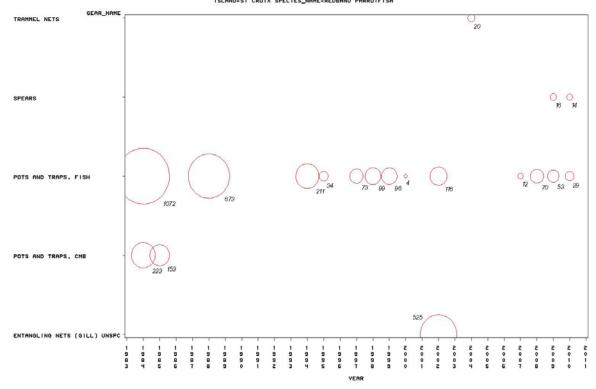




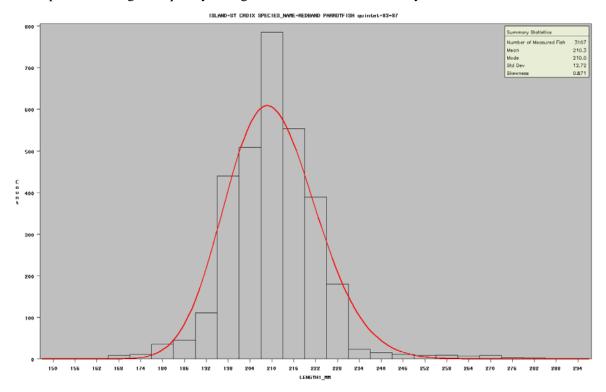


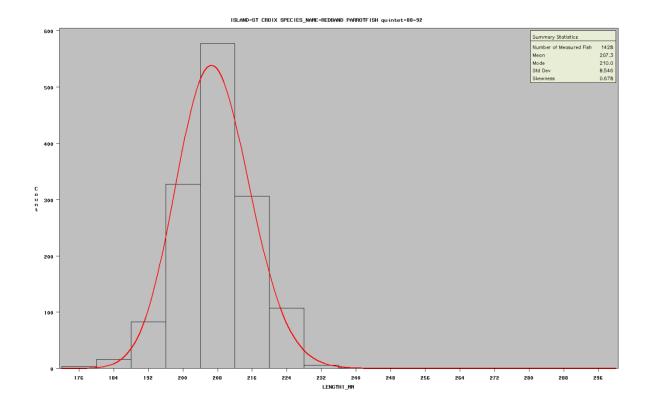
Redband Parrotfish - St. Croix

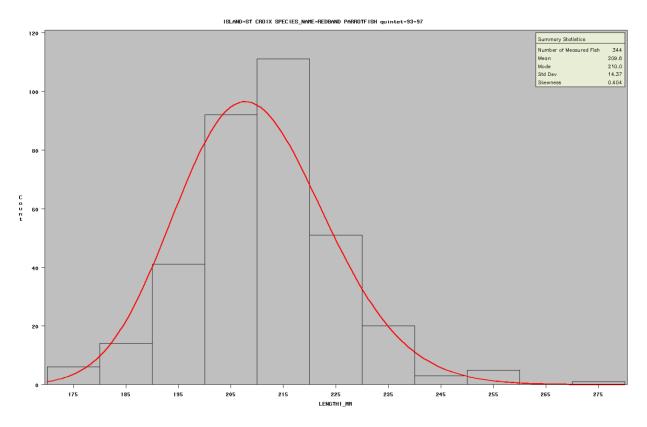
Redband Parrotfish number of sampled fish by specific gear type from St. Croix, 1983-2011.

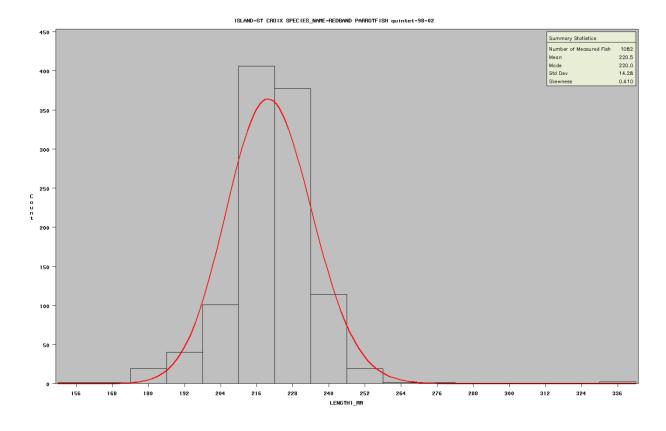


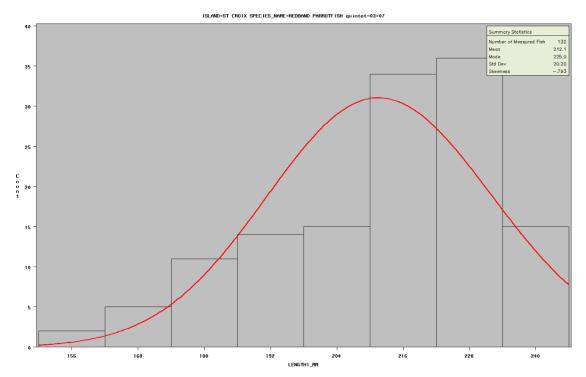
Redband parrotfish length frequency histograms from St. Croix, in five year bins from 1983-2011.





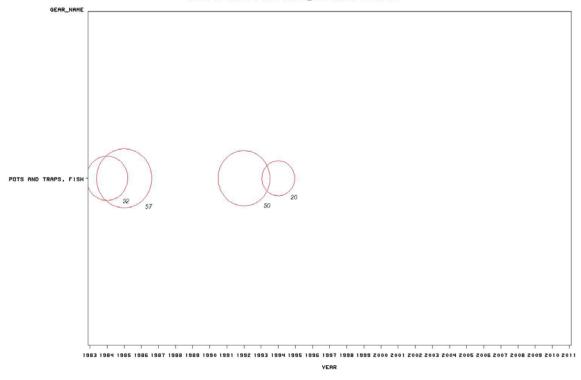




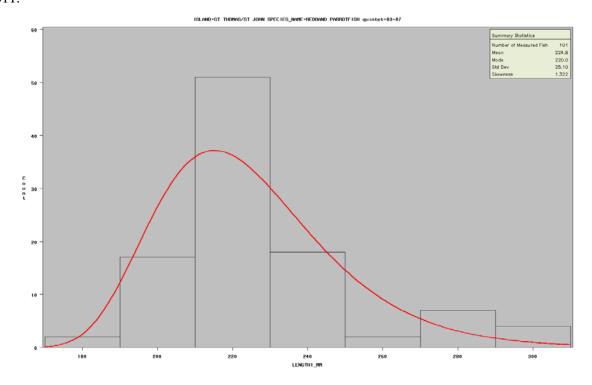


Redband Parrotfish - St. Thomas/St. John

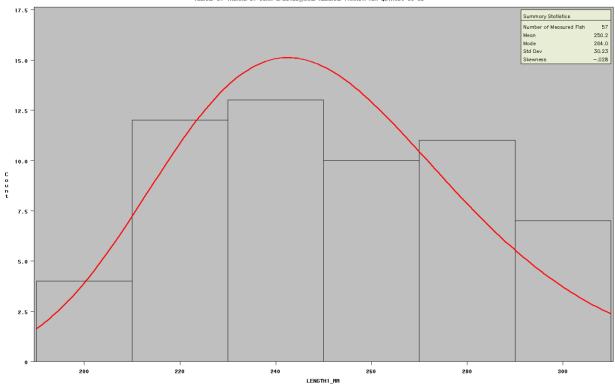
Redband Parrotfish number of sampled fish by specific gear type from St. Thomas/St. John, 1983-2011.

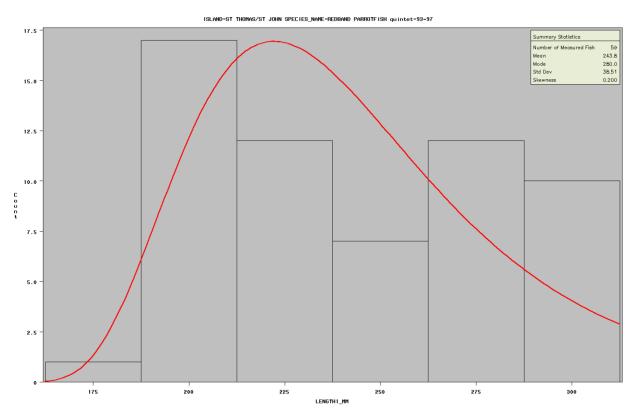


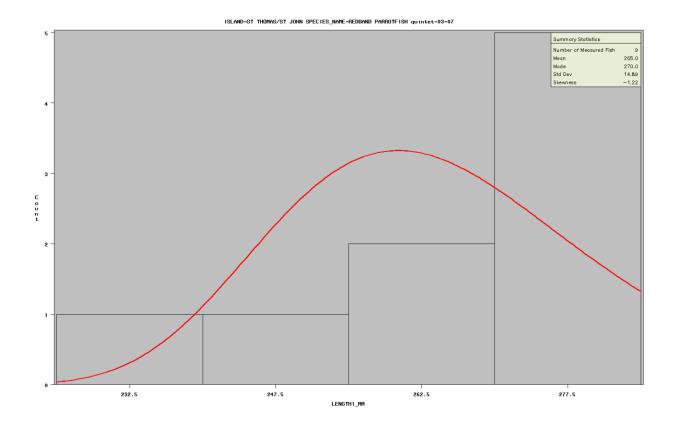
Redband parrotfish length frequency histograms from St. Thomas/ St. John, in five year bins from 1983-2011.







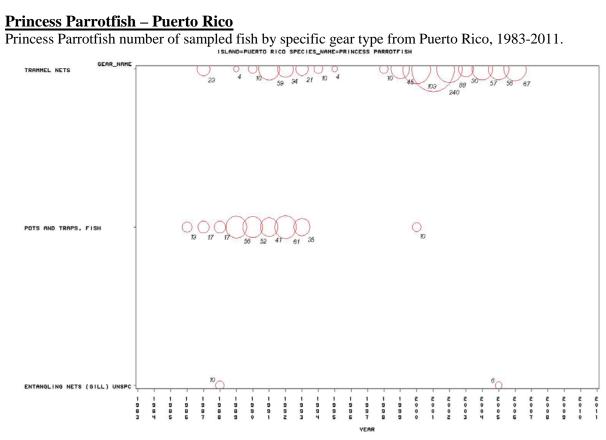




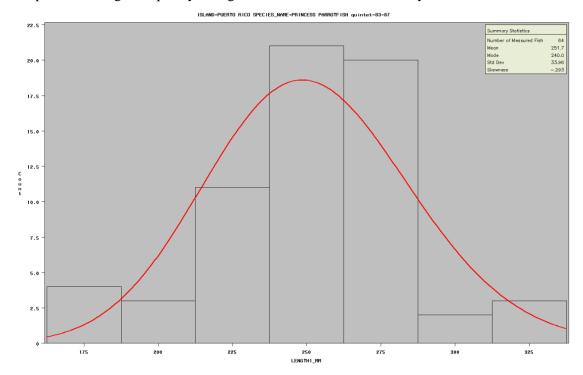
Princess Parrotfish

Number of observations of princess parrotfish by gear type and island for the years 1983-2011.

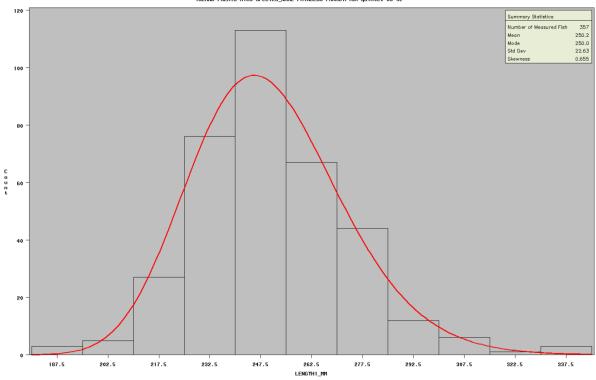
Princess Parrotfish			
PUERTO RICO	GILL NETS	918	
PUERTO RICO	POTS AND TRAP	318	
PUERTO RICO	BY HAND	28	
PUERTO RICO	HAND LINE	7	
PUERTO RICO	HOOK AND LINE	4	
ST CROIX	POTS AND TRAP	2437	
ST CROIX	GILL NETS	99	
ST CROIX	BY HAND	92	
ST CROIX	SPEARS AND GI	49	
ST CROIX	HAND LINE	3	
ST THOMAS/ST JOHN	POTS AND TRAP	96	

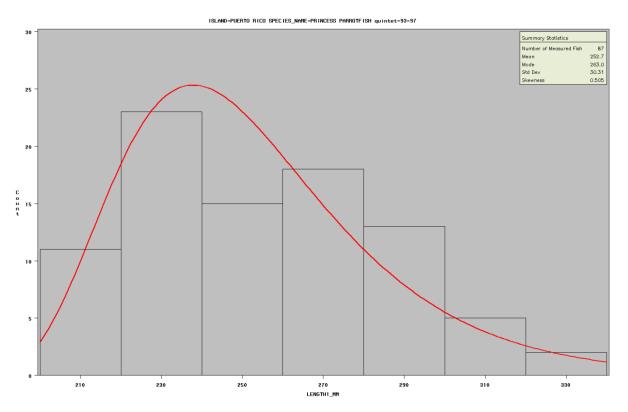


Princess parrotfish length frequency histograms from Puerto Rico, in five year bins from 1983-2011.

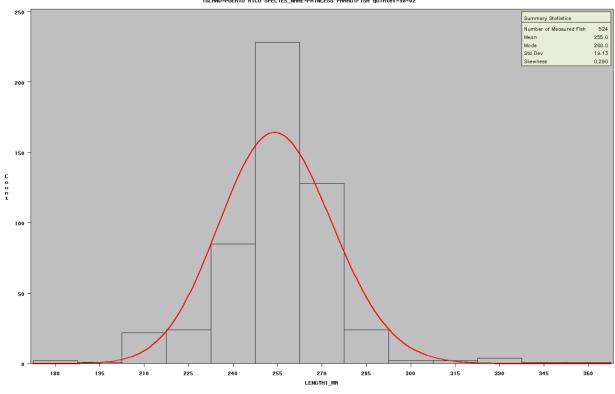


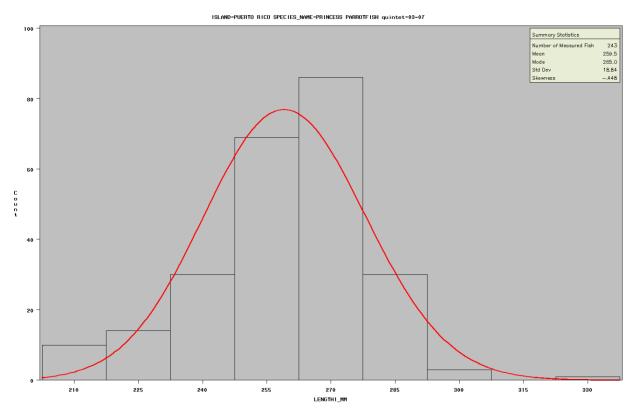






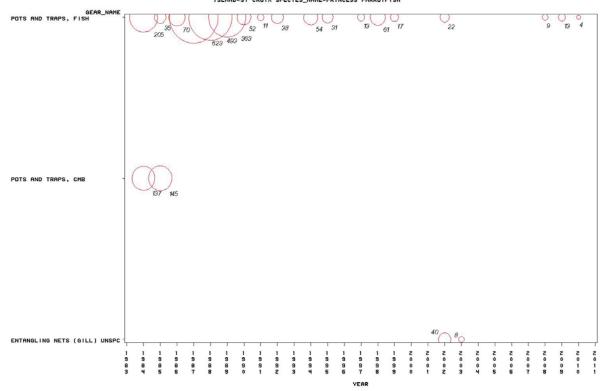




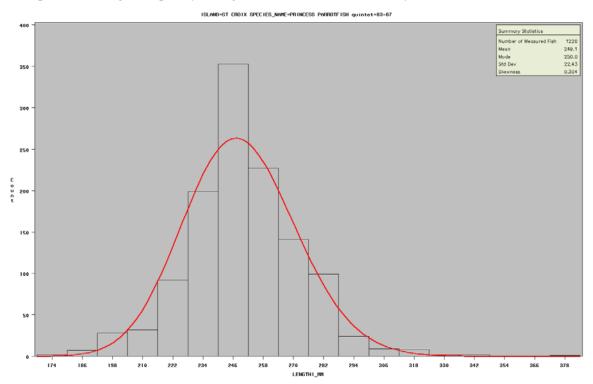


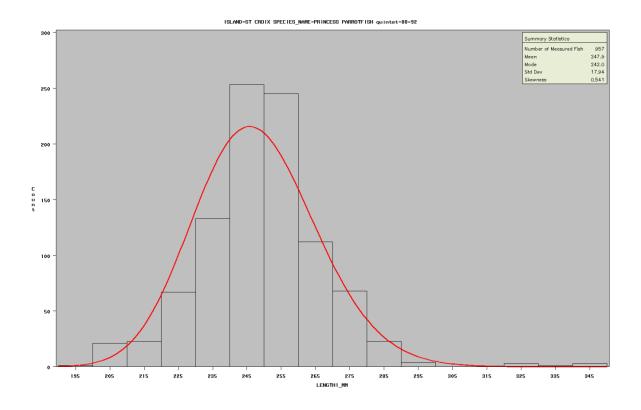
Princess Parrotfish - St. Croix

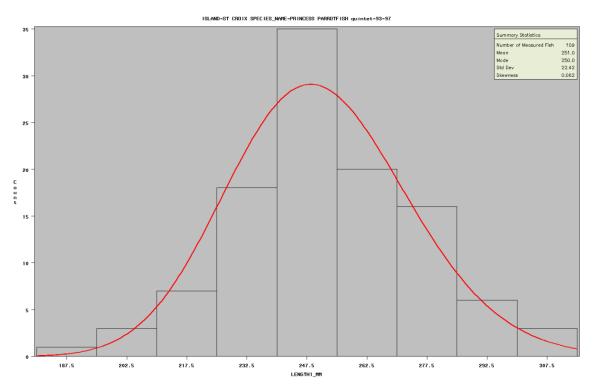
Princess Parrotfish number of sampled fish by specific gear type from St. Croix, 1983-2011.

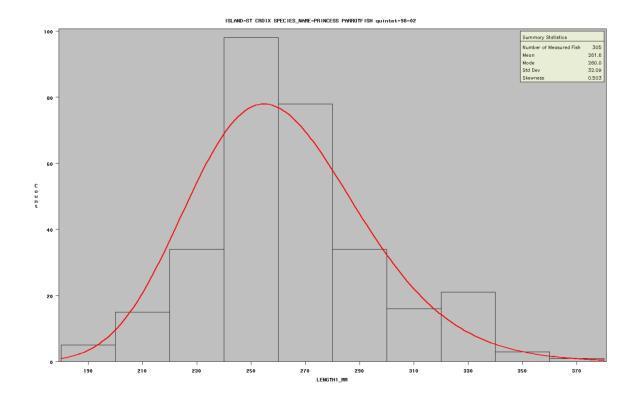


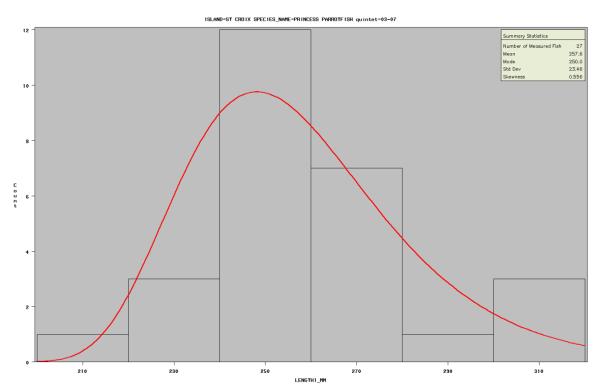
Princess parrotfish length frequency histograms from St. Croix, in five year bins from 1983-2011.











<u>Princess Parrotfish – St. Thomas/St. John</u> <u>Princess parrotfish St. Thomas/St. John Sample not included due to low sample sizes</u>

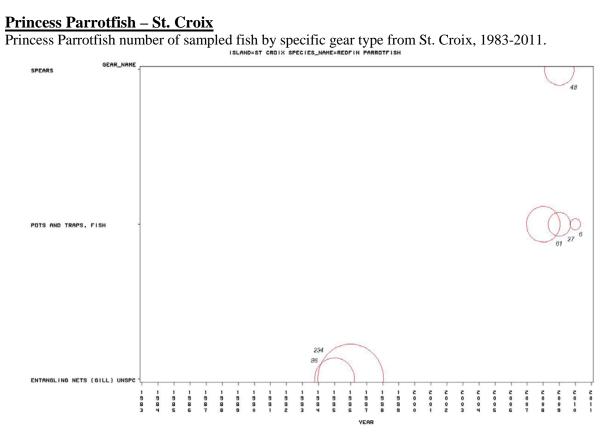
Redfin Parrotfish

Number of observations of redfin parrotfish by gear type and island for the years 1983-2011.

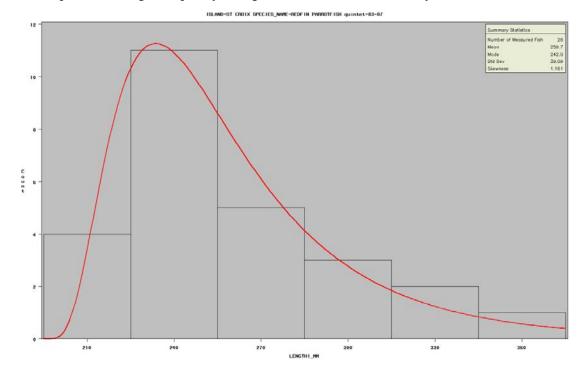
Redfin parrotfish			
PUERTO RICO	GILL NETS	81	
PUERTO RICO	POTS AND TRAP	41	
PUERTO RICO	HAUL SEINES	38	
PUERTO RICO	HAND LINE	13	
PUERTO RICO	BY HAND	1	
ST CROIX	GILL NETS	1077	
ST CROIX	POTS AND TRAP	239	
ST CROIX	SPEARS AND GI	112	
ST CROIX	BY HAND	109	
ST CROIX	LONG LINES	7	
ST THOMAS/ST JOHN	POTS AND TRAP	65	
ST THOMAS/ST JOHN	HAUL SEINES	21	

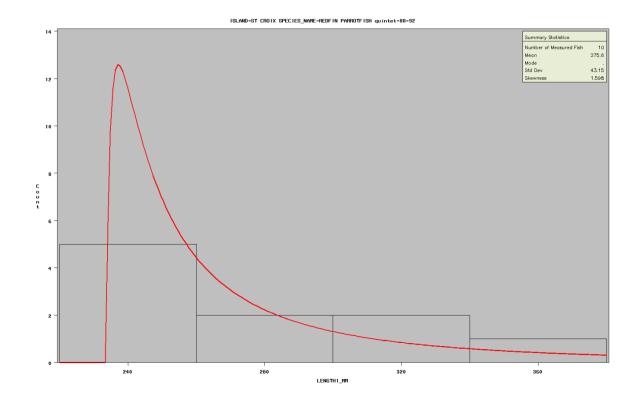
Redfin Parrotfish - Puerto Rico

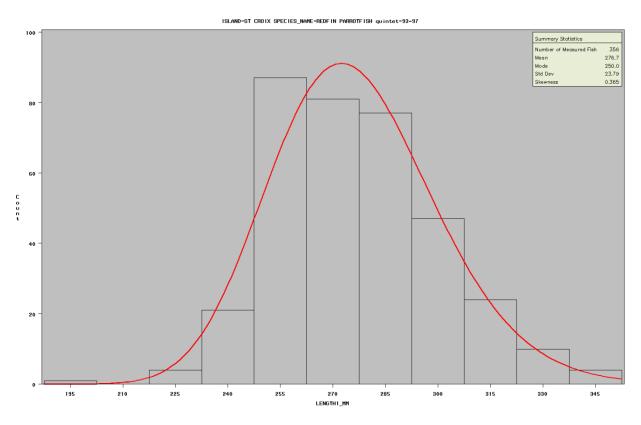
Redfin parrotfish mean lengths and sample sizes from Puerto Rico, 1983-2011. Not included due to low sample sizes.

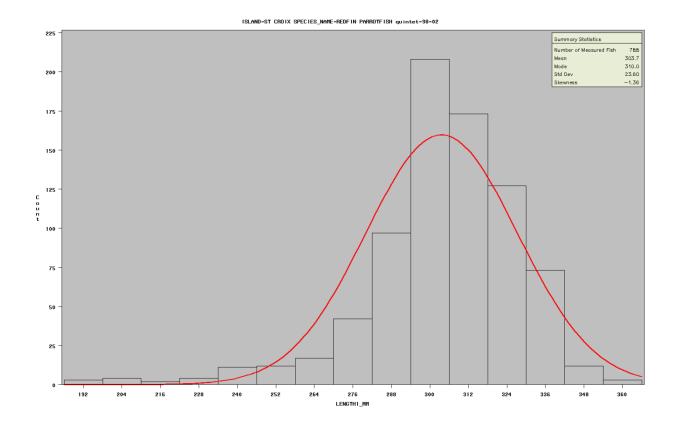


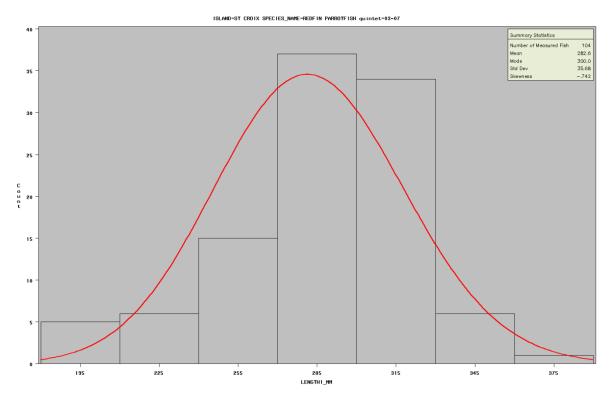
Redfin parrotfish length frequency histograms from St. Croix, in five year bins from 1983-2011.











<u>Redfin Parrotfish – St. Thomas/St. John</u> St. Thomas/St. John – Redfin Parrotfish – Not included due to low sample sizes